



# **TABLE OF CONTENTS**

»

THE GLASTRON LEGACY	2
60 years of Leadership	
GLASTRON PERFORMANCE	3
Outperforming the Competition	
LEGENDARY SSV HULL	4
SSV Hull Design	
ENGINE OFFERINGS	5
Engine/Power Choices	
MODEL DESIGNATOR KEY	6
Model Labeling	
GT180	8–11
GT180, GTS180, GTSF180	
GT185	12–16
GTX185, GT185, GTS185, GTSF185	
GT187	18–20
GT187, GTS187	
GT200	22–25
GT200, GTS200, GTSF200	
GT205	26–29
GT205, GTS205, GTSF205	
GT207	30–32
GT207, GTS207	
GT 225	34–36
GT225, GTS225	
GT229	38–40
GT229, GTS229	
GT240	42-44
GT240, GTS240	
GT245	46-48
GT245, GTS245	
G\$259	50-52
TRAILERS	54–61
WARRANTY	62–69

# The Glastron Legacy

# **Glastron Performance**

# Over 60 Years of Leadership

# **A PROMINENT PAST**

Glastron has been building boats for 60 years—a milestone only a few companies have achieved. During that time, they have built nearly half a million fiberglass boats.

# ADVANCED ENGINEERING

More than any other manufacturer, Glastron has a legacy of unprecedented product innovations and technological breakthroughs. Amongst them:

- » THE DEEP-VEE HULL
- » THE TRI-HULL
- » TWO-TONE GRAPHICS
- » STERNDRIVE-POWERED BOATS
- » THE SSV HULL
- » FIBERGLASS STRINGER SYSTEMS

# SUPERSTARS OF THE WATER


More than a few well-known people have owned Glastron boats over the years, from President Lyndon Johnson to England's Royal Family, to Elvis Presley. Glastron boats also appeared in numerous movies and TV shows.

 $\mbox{Glastron}$  was James Bond's boat of choice in Live and Let  $\mbox{Die}$  and Moonraker.

# THE LEGENDARY SWEEP SPEAR —

The Glastron **"Sweep Spear"** is the most well-known icon in boating. it's the marine industries equivalent to the Nike "swoosh"

# **OUTPERFORMING THE COMPETITION**



Throughout the company's 60 years, its focus has been on designing and building boats that provide a great overall family boating experience. The company has always managed to stay ahead of other

companies in building boats that possess **three** distinct Glastron qualities:

- » ADVANCED TECHNOLOGY
- » HIGHLY FUNCTIONAL, FAMILY-FRIENDLY DESIGNS
- » OUTSTANDING PERFORMANCE

Every Glastron model delivers performance attributes that every family boater can appreciate:

- » QUICK PLANING TIMES
- » MINIMAL BOWRISE
- » IMPRESSIVE TOP SPEEDS
- » LOW MINIMUM PLANING SPEEDS (IMPORTANT FOR WAKESPORTS)
- » AGILE HANDLING
- » EXCELLENT FUEL ECONOMY

# Legendary SSV

# Engine Offerings

# SSV Hull Design

# YEARS OF UNSATURATED DOMINANCE

The legendary SSV(Super Stable Vee®) hull design is the biggest reason why glastron boats perform so well. It's quick to plane (with minimal bowrise), stable at high speeds and tracks tight in the turns.

The SSV hull's light weight and hydrodynamic efficiency results in another big advantage-excellent fuel economy.



The SSV hull features tuned strakes molded longitudinally into the hull. They form a series of horizontal planing surfaces that create lift by deflecting spray down and away from



the hull-a key reason why Glastron boats get on plane so quickly.



Under power, the SSV hull's wide reverse chines create a "bank" of water for added lift and precise, stable turning. Boats without them have a flatter running surface that results in a more jarring ride

with a tendency to slide in turns. On most boat hulls, the chines diminish in the forward half of the hull. In comparison, the SSV hull's wide chines extend far forward. These extended chines reduce rocking from side-to-side and frontto-back by acting as sponsons when the boat is at rest.

Glastron's SSV hull is patented; only Glaston has it. So no matter what other manufacturers tell you, they don't have an SSV hull.

# **Engine/Power Choices**

# POWER COMES WITH CHOICE

Glaston continues to offer preferred engine choices for our customers. Unlike other boat manufacturers that offer just one brand of engine. Glastron offers a wide range power offerings to ensure our customers purchase the engine that best suits their needs.

# **Outboard Brand Offerings From:**





# YAMAHA

Sterndrive Brand Offerings From:



**Jetdrive Brand Offerings From:** 



# Model Designator Key I

<b>》</b>	

# LETTERS IN MODEL NAME DESIGNATE SERIES

GT180	»	»	»	GT Series
GTS207	»	»	»	GTS Series
GTSF185	»	>	»	GTSF Series
GS259	»	»	»	GS Series

# FIRST TWO NUMBERS DESIGNATE BOAT LENGTH

GT180	»	»	»	18 Feet
GTS207	»	>	»	20 Feet
GTSF185	»	»	»	18 Feet
GS259	»	»	»	25 Feet

# THIRD NUMBER DESIGNATES BOAT TYPE

GT180	»	»	»	0 = Outboard
GTS185	»	»	»	5 = Sterndrive
GTS207	»	»	»	7 = Jetdrive
GS259	»	»	»	9 = Cabin Model

# NOTES

# INCLUDES GT180, GTS180, GTSF180

SPECIFICATIONS	US	METRIC
LOA	17'10"	5.44 m
Beam	7'5"	2.26 m
Fuel Capacity	24 gal	91 L
Draft (drive up)	14"	36 cm
Draft (drive down)	30"	76 cm
Maximum Capacity	1800 lbs	816 kg
Persons Capacity	8	7
Approx. Boat & Engine Weight	2010 lbs	912 kg
Trailer Weight	639 lbs	290 kg
Deadrise	20°	20°
Storage Length on Trailer	21'5"	6.53 m
Bridge Clearance	3'10"	1.17 m
Bridge Clearance with Arch/Tower	6'9"	2.06 m
Total Height	4'10"	1.47 m
Total Height on Trailer	6'4"	1.93 m
Total Height on Trailer w/Wakeboard Tower Dn	7'1"	2.16 m
Total Height on Trailer w/Wakeboard Tower Up	9'4"	2.85 m

# RECOMMENDED ENGINE(S)/EQUIPMENT AVG. WEIGHTS

Model	Eng. Type	Boat	Eng.	Fuel	Access.	Trail Wt.
GT 180 LBS	Merc 115 4S	1600	400	144	100	639
GT 180 KG	Merc 115 4S	726	181	65	45	290

# PERFORMANCE

	Propeller (E	lia x Pitch)	Туре	Тор	Speed	Cruise	e Range
Power hp (kw)	IN	СМ		MPH	KPH	MI	ΚМ
EV 90 E-TEC 90 hp (67kw)	13 1/4 X 17	34 X 43	AL	38-41	61-66	110	180
EV 115 E-TEC 115 hp (86kw)	13 1/4 X 17	34 X 43	AL	41-44	66-71	110	180
EV 135 HO E-TEC 135 hp (101kw)	14.8 x 17	38 X 43	AL	44-47	71-76	110	180
EV 150 E-TEC 150 hp (112kw)	14.8 x 17	38 X 43	AL	45-48	72-77	110	180
Merc 90 Opti 90 hp (67kw)	13 1/4 X 17	34 X 43	AL	38-41	61-66	110	180
Merc 115 4S 115 hp (86kw)	13 1/4 X 17	34 X 43	AL	41-44	66-71	120	190
Merc 150 4S 150 hp (112kw)	14 1/2 19	37 X 48	AL	47-50	76-81	120	190
Yam F90 90 hp (67kw)	13 1/4 X 17	34 X 43	AL	38-41	61-66	110	180
Yam F115 115 hp (86kw)	13 1/4 X 17	34 X 43	AL	41-44	66-71	110	180
Yam F150 150 hp (112kw)	14 X 19	36 X 48	AL	47-50	76-81	120	190

Performance and Fuel Flows may vary widely due to Boat Weight, Load, Atmospheric Conditions, Engine Conditions, Weight Distribution, Sea Conditions, Propeller, Boat Bottom Condition, Trim Angle and Operator Technique.

# **STANDARDS**

#### HULL AND DECK

Bow and stern eyes, stainless steel Cleats, stainless steel Fiberglass stringers Gel coat, premium, choice of colors, Glastron spear graphics Horn, concealed Meets applicable ABYC, Canadian, ISO and USCG Standards. NMMA and CE certified Navigational lighting Rub rail, rigid white vinyl with chrome insert SSV<sup>®</sup> hull Swim platform(s), integrated, skid-resistant surface Ladder. stainless steel Two-tone deck Windshield, roadster style, exclusive design Walk-thru windshield COCKPIT

Assist handles, synthetic Beverage holders, synthetic Bow seats with storage & seat latch Built-in cockpit side storage Cooler, built-in, under bench seat Courtesy light Fiberglass floor w/built-in footrests & drains Glove box Interior, choice of Cognac, Black & White, or White & Savannah Sand Seating, comfort ride bucket seats (2) port and starboard, adjustable Seating, full-width bench seat, storage beneath Ski locker, in-floor, molded fiberglass finish, w/mat Water intrusion management system

#### HELM

Emergency engine shut-off Glastron custom gauges, fog-resistant Steering wheel, non-directional Tilt steering Unique pull-knob switches

ENGINE / SYSTEMS / DRIVE

Bilge pump, automatic Power trim and tilt

# ENTERTAINMENT

Stereo, Kicker<sup>®</sup> AM/FM, MP3 port, and Bluetooth<sup>®</sup> Connectivity Speakers, 2

#### TRAILER

Glastron custom-matched trailer, single axle Disc brakes Tongue, swing-away

# **OPTIONS**

# HULL AND DECK

SSV<sup>®</sup> gel scheme Swim platform mat(s) Side windshield wings

# TOW SPORTS

Ski tow pylon Wakeboard tower, gas assist, Hinging Wakeboard tower Bimini top

GT180

### COCKPIT

Bow fill-in cushion(s) Cockpit carpet, Tundra Cockpit Reed Mat, Dune or Ash Flip-up bucket seat(s)

# HELM

Hvdraulic tilt steering (outboard only, std on 150 hp and up)

# **ENTERTAINMENT**

Stereo upgrade, subwoofer & aft remote

#### POWER

Evinrude <sup>®</sup> outboard	90 – 150 hp
Mercury <sup>®</sup> outboard	90 – 150 hp
Yamaha <sup>®</sup> outboard	90 – 150 hp

# TRAILER

Galvanized trailer w/GatorHyde finish Spare tire & wheel Trailer delete

# CANVAS

Care cover (black) Bimini top w/boot, Sunbrella® Bow cover, Sunbrella® Cockpit cover, Sunbrella®

# PACKAGES

Convenience Package: Hour meter & depth sounder XL Package: (Includes convenience package) Flip-up bucket seats (2) Snap-in carpet Beverage holders, stainless steel Speaker covers, stainless steel Assist handles, stainless steel Cleats, pull-up, stainless steel Bow scuff plate

# STANDARDS

# HULL AND DECK

COCKPIT

Courtesy light

GTS cockpit interior

Glove box

beneath

w/mat

HELM

Tilt steering

Speakers1 2

TRAILER

Assist handles, synthetic

Beverage holders, synthetic

Built-in cockpit side storage

Bow seats with storage & seat latch

Seating, comfort ride bucket seats (2)

Seating, full-width bench seat, storage

Water intrusion management system

Emergency engine shut-off

Unique pull-knob switches

Bilge pump, automatic

ENTERTAINMENT

Bluetooth<sup>®</sup> Connectivity

Power trim and tilt

Steering wheel, non-directional

ENGINE / SYSTEMS / DRIVE

Stereo, Kicker® AM/FM, MP3 port, and

Ski locker, in-floor, molded fiberglass finish,

Glastron custom GTS gauges, fog resistant

port and starboard, adjustable

Fiberglass floor w/built-in footrests & drains

Cooler, built-in, under bench seat

Bow and stern eyes, stainless steel Cleats, stainless steel Fiberglass stringers GTS gel scheme & graphics Horn, concealed Meets applicable ABYC, Canadian, ISO and USCG Standards, NMMA and CE certified Navigational lighting Rub rail, rigid black vinyl with chrome insert SSV<sup>®</sup> hull Swim platform mat(s) Swim platform(s), integrated, skid-resistant surface Ladder, stainless steel Two-tone deck Windshield, roadster style, exclusive design Walk-thru windshield

# OPTIONS

HULL AND DECK Side windshield wings

# TOW SPORTS

Ski tow pylon

Wakeboard tower, gas assist, Hinging Wakeboard tower Bimini top COCKPIT

#### COCK

Bow fill-in cushion(s) Cockpit carpet, Tundra Flip-up bucket seat(s)

# HELM

Hydraulic tilt steering (outboard only, std on 150 hp and up)

### ENTERTAINMENT

Stereo upgrade, subwoofer & aft remote

#### POWFR

- offer	
Evinrude <sup>®</sup> outboard	90 – 150 hp
Mercury <sup>®</sup> outboard	90 – 150 hp
Yamaha® outboard	90 – 150 hp

# TRAILER

Galvanized trailer w/GatorHyde finish Spare tire & wheel Trailer delete

#### CANVAS

Care cover (black) Bimini top w/boot, Sunbrella® Bow cover, Sunbrella® Cockpit cover, Sunbrella®

# PACKAGES

Convenience Package: Hour meter & depth sounder XL Package: (Includes convenience package) Flip-up bucket seats (2) Snap-in carpet Beverage holders, stainless steel Speaker covers, stainless steel Assist handles, stainless steel Cleats, pull-up, stainless steel Bow scuff plate

# STANDARDS

# HULL AND DECK

Bow and stern eyes, stainless steel Cleats, stainless steel Fiberglass stringers Gel coat, premium, choice of colors, Glastron spear graphics SSV<sup>®</sup> gel scheme Horn, concealed Meets applicable ABYC, Canadian, ISO and USCG Standards, NMMA and CE certified Navigational lighting Rub rail, rigid white vinyl with chrome insert SSV<sup>®</sup> hull Swim platform(s), integrated, skid-resistant surface Ladder, stainless steel Trolling motor, 12 volt Two-tone deck Windshield, roadster style, exclusive design Walk-thru windshield

# COCKPIT

Aerated live well Assist handles, synthetic Beverage holders, synthetic Bow casting platform Bow seats with storage & seat latch Built-in cockpit side storage Casting seats Courtesy light Fiberglass floor w/built-in footrests & drains Glove hox Interior, choice of Black & White, or White & Savannah Sand Rod holders & Rod Storage Removable Bow & Stern Cushions Seating, comfort ride bucket seats (2) port and starboard, adjustable Seating, full-width bench seat, storage beneath Ski locker, in-floor, molded fiberglass finish, w/mat Water intrusion management system

### HELM

Emergency engine shut-off Glastron custom gauges, fog-resistant Steering wheel, non-directional Tilt steering Unique pull-knob switches

# ENGINE / SYSTEMS / DRIVE

Bilge pump, automatic Power trim and tilt

# ENTERTAINMENT

Stereo, Kicker® AM/FM, MP3 port, and Bluetooth® Connectivity Speakers, 2

### TRAILER

Glastron custom-matched trailer, single axle Disc brakes Tongue, swing-away

# OPTIONS

# HULL AND DECK

Ski/Fish graphics Trolling Motor, 12 volt, delete Trolling motor, 24 volt Trolling Motor, Pre-Rig, 24 volt Side windshield wings

# TOW SPORTS

Ski tow pylon Wakeboard tower, gas assist, Hinging Wakeboard tower Bimini top

# COCKPIT

Bow fill-in cushion(s) \*(Inc. fishing seat fill-in) Cockpit carpet, Tundra Flip-up bucket seat(s)

#### HELM

Fish Finder Hydraulic tilt steering (outboard only, std on 150 hp and up) Steering wheel, upgrade

#### ENGINE / SYSTEMS / DRIVE

Battery Charger

#### ENTERTAINMENT

Stereo upgrade, subwoofer & aft remote

# POWER

Evinrude <sup>®</sup> outboard	90 – 150 hp
Mercury <sup>®</sup> outboard	90 – 150 hp
Yamaha® outboard	90 – 150 hp

# TRAILER

Galvanized trailer w/GatorHyde finish Spare tire & wheel Trailer delete

### CANVAS

Bimini top w/boot, Sunbrella® Bow cover, Sunbrella® Cockpit cover, Sunbrella®

# PACKAGES

Convenience Package: Hour meter & depth sounder XL Package: (Includes convenience package) Flip-up bucket seats (2) Snap-in carpet Beverage holders, stainless steel Speaker covers, stainless steel Assist handles, stainless steel Cleats, pull-up, stainless steel Bow scuff plate

Glastron custom-matched trailer, single axle Disc brakes Tongue, swing-away

# GTSF180

# INCLUDES GTX185, GT185, GTS185, GTSF185

SPECIFICATIONS	US	METRIC
LOA	18'0"	5.49 m
LOA w/Extended Swim Platform	19'6"	5.95 m
Beam	7'5"	2.26 m
Fuel Capacity	24 gal	91 L
Draft (drive up)	16"	41 cm
Draft (drive down)	33"	84 cm
Maximum Capacity	1200 lbs	544 kg
Persons Capacity	8	6
Approx. Boat & Engine Weight	2470 lbs	1120 kg
Trailer Weight	861 lbs	390 kg
Deadrise	20°	20°
Storage Length on Trailer	20'9"	9.33 m
Storage Length on Trailer w/Extended Swim	20'9"	9.33 m
Bridge Clearance	3'9"	1.14 m
Bridge Clearance with Arch/Tower	6'8"	2.03 m
Total Height	4'10"	1.47 m
Total Height on Trailer	6'4"	1.93 m
Total Height on Trailer w/Wakeboard Tower Dn	7'1"	2.16 m
Total Height on Trailer w/Wakeboard Tower Up	9'4"	2.85 m

# RECOMMENDED ENGINE(S)/EQUIPMENT AVG. WEIGHTS

Model	Eng. Type	Boat	Eng.	Fuel	Access.	Trail Wt.
GT 185 LBS	VP V6-240/SX	1590	910	144	100	861
GT 185 KG	VP V6-240/SX	721	413	65	45	390

# PERFORMANCE

	Propeller (D	lia x Pitch)	Туре	Тор	Speed	Cruise	e Range
Power hp (kw)	IN	СМ		MPH	KPH	MI	KM
MC 4.5L 200/A (149kw)	14 1/4 X 21	36 X 53	AL	48-51	77-82	95	155
MC 4.5L 250/A (186kw)	14 1/2 x 19	37 x 48	AL	51-54	84 - 89	95	155
VP V6-200/DI/SX (149kw)	14 1/4 X 23	36 X 58	AL	48-51	77-82	100	161
VP V6-240/DI/SX (179kw)	14 1/4 X 23	36 X 58	AL	51-54	84 - 89	100	161

Performance and Fuel Flows may vary widely due to Boat Weight, Load, Atmospheric Conditions, Engine Conditions, Weight Distribution, Sea Conditions, Propeller, Boat Bottom Condition, Trim Angle and Operator Technique.

12

# GTX185

200 hp

200 hp

# STANDARDS

### HULL AND DECK

Bow and stern eyes, stainless steel Cleats, stainless steel Engine vents, transom-mounted Fiberglass stringers Gel coat, premium, choice of colors, Glastron spear graphics Horn, concealed Meets applicable ABYC, Canadian, ISO and USCG Standards, NMMA and CE certified Navigational lighting Rub rail, rigid white vinyl with chrome insert SSV<sup>®</sup> hull Swim platform(s), integrated, skid-resistant surface Ladder, stainless steel Windshield, roadster style, exclusive design Walk-thru windshield

# TOW SPORTS

Ski tow, stainless steel

# COCKPIT

Assist handles, synthetic Bow seats with storage & seat latch Built-in cockpit side storage Fiberglass floor w/built-in footrests & drains Glove box Seating, comfort ride bucket seats (2) port and starboard, adjustable Seating, full-width bench seat, storage beneath Ski locker, in-floor, molded fiberglass finish Water intrusion management system

### HELM

Emergency engine shut-off Glastron custom gauges, fog-resistant Steering wheel, non-directional Unique pull-knob switches

# ENGINE / SYSTEMS / DRIVE

Bilge pump, automatic Power steering Power trim and tilt

# TRAILER

Glastron custom-matched trailer, single axle Drum brakes Tongue, swing-away

# **OPTIONS**

HULL AND DECK

Side windshield wings

# COCKPIT

Cockpit carpet, Tundra Flip-up bucket seat(s)

# HELM

Tilt steering

ENGINE / SYSTEMS / DRIVE

Fire extinguishing system

# **ENTERTAINMENT**

Stereo, Kicker<sup>®</sup>, 2 speakers, MP3 adapter

# POWER

Volvo Penta® sterndrive MerCruiser® sterndrive

TRAILER

Spare tire & wheel Trailer delete

CANVAS

Bimini top w/boot, Sunbrella® Bow cover, Sunbrella® Cockpit cover, Sunbrella®

# PACKAGES

Convenience Package: Hour meter & depth sounder

# GT185

# STANDARDS

# HULL AND DECK

Bow and stern eyes, stainless steel Cleats, stainless steel Engine vents, transom-mounted Fiberglass stringers Gel coat, premium, choice of colors, Glastron spear graphics Horn, concealed Meets applicable ABYC, Canadian, ISO and USCG Standards, NMMA and CE certified Navigational lighting Rub rail, rigid white vinyl with chrome insert SSV<sup>®</sup> hull Swim platform(s), integrated, skid-resistant surface Ladder stainless steel Two-tone deck Windshield, roadster style, exclusive design

Walk-thru windshield

# TOW SPORTS

Ski tow, stainless steel

# COCKPIT

Assist handles, synthetic Beverage holders, synthetic Bow seats with storage & seat latch Built-in cockpit side storage

Cooler, built-in, under bench seat Courtesy light

- Fiberglass floor w/built-in footrests & drains Glove box
- Interior, choice of Cognac, Black & White, or White & Savannah Sand
- Seating, comfort ride bucket seats (2) port and starboard, adjustable
- Seating, full-width bench seat, storage beneath
- Ski locker, in-floor, molded fiberglass finish, w/mat

Sundeck, aft converts to chaise lounge Water intrusion management system

### HELM

Emergency engine shut-off Glastron custom gauges, fog-resistant Steering wheel, non-directional Tilt steering Unique pull-knob switches

# ENGINE / SYSTEMS / DRIVE

Bilge pump, automatic Power steering Power trim and tilt

# **ENTERTAINMENT**

Stereo, Kicker® AM/FM, MP3 port, and Bluetooth<sup>®</sup> Connectivity Speakers, 2

### TRAILER

Glastron custom-matched trailer, single axle Disc brakes Tongue, swing-away

# **OPTIONS**

# HULL AND DECK

SSV<sup>®</sup> gel scheme Swim platform mat(s) Swim platform(s), integrated, skid-resistant surface Swim platform extended, mat Swim platform, extended low-profile Side windshield wings

### TOW SPORTS

Wakeboard tower, gas assist, Hinging Wakeboard tower Bimini top

# COCKPIT

Bow fill-in cushion(s) Cockpit carpet, Tundra Cockpit Reed Mat, Dune or Ash Flip-up bucket seat(s)

# HELM

Steering wheel, upgrade

ENGINE / SYSTEMS / DRIVE

# Fire extinguishing system

#### ENTERTAINMENT

Stereo upgrade, subwoofer & aft remote

# POWER

Volvo Penta<sup>®</sup> sterndrive MerCruiser® sterndrive

# TRAILER

Galvanized trailer w/GatorHvde finish Spare tire & wheel Trailer delete

200 – 240 hp

200 - 250 hp

# CANVAS

Care cover (black) Bimini top w/boot. Sunbrella® Bow cover, Sunbrella® Cockpit cover. Sunbrella®

# PACKAGES

Convenience Package: Hour meter & depth sounder XL Package: (Includes convenience package) Flip-up bucket seats (2) Snap-in carpet Beverage holders, stainless steel Speaker covers, stainless steel Assist handles, stainless steel Cleats, pull-up, stainless steel Bow scuff plate

# **STANDARDS**

#### HULL AND DECK

Bow and stern eves, stainless steel Cleats, stainless steel Engine vents, transom-mounted Fiberglass stringers GTS gel scheme & graphics Horn, concealed Meets applicable ABYC, Canadian, ISO and USCG Standards. NMMA and CE certified Navigational lighting Rub rail, rigid black vinyl with chrome insert SSV<sup>®</sup> hull Swim platform mat(s) Swim platform(s), integrated, skid-resistant surface Ladder, stainless steel Two-tone deck Windshield, roadster style, exclusive design Walk-thru windshield

# TOW SPORTS

Ski tow. stainless steel

#### COCKPIT

Assist handles, synthetic Beverage holders, synthetic Bow seats with storage & seat latch Built-in cockpit side storage Cooler, built-in, under bench seat Courtesy light Fiberglass floor w/built-in footrests & drains Glove box GTS cockpit interior Seating, comfort ride bucket seats (2) port and starboard, adjustable Seating, full-width bench seat, storage beneath Ski locker, in-floor, molded fiberglass finish, w/mat Sundeck, aft converts to chaise lounge

Emergency engine shut-off Glastron custom GTS gauges, fog resistant

# ENGINE / SYSTEMS / DRIVE

Bluetooth® Connectivity Speakers1 2

# TRAILER

Glastron custom-matched trailer, single axle Disc brakes Tongue, swing-away

# **OPTIONS**

# HULL AND DECK

Swim platform, extended low-profile Side windshield wings

#### TOW SPORTS

Wakeboard tower, gas assist, Hinging Wakeboard tower Bimini top

# COCKPIT

Bow fill-in cushion(s) Cockpit carpet, Tundra Flip-up bucket seat(s)

# ENGINE / SYSTEMS / DRIVE

Fire extinguishing system

#### ENTERTAINMENT

Stereo upgrade, subwoofer & aft remote

# POWER

Volvo Penta<sup>®</sup> sterndrive 200 – 240 hp 200 – 250 hp MerCruiser® sterndrive

#### TRAILER

Galvanized trailer w/GatorHyde finish Spare tire & wheel Trailer delete

# CANVAS

Care cover (black) Bimini top w/boot, Sunbrella® Bow cover. Sunbrella® Cockpit cover, Sunbrella®

# PACKAGES

Convenience Package:

Hour meter & depth sounder XL Package: (Includes convenience package) Flip-up bucket seats (2) Snap-in carpet Beverage holders, stainless steel Speaker covers, stainless steel Assist handles. stainless steel Cleats, pull-up, stainless steel Bow scuff plate

# GTS185

Water intrusion management system HELM

Steering wheel, non-directional Tilt steering Unique pull-knob switches

Bilge pump, automatic Power steering Power trim and tilt

# **ENTERTAINMENT**

Stereo, Kicker® AM/FM, MP3 port, and

# GTSF185

# STANDARDS

# HULL AND DECK

Bow and stern eyes, stainless steel Cleats, stainless steel Engine vents, transom-mounted Fiberglass stringers Gel coat, premium, choice of colors, Glastron spear graphics SSV<sup>®</sup> gel scheme Horn, concealed Meets applicable ABYC, Canadian, ISO and USCG Standards, NMMA and CE certified Navigational lighting Rub rail, rigid white vinyl with chrome insert SSV<sup>®</sup> hull Swim platform(s), integrated, skid-resistant surface Ladder, stainless steel Trolling motor, 12 volt Two-tone deck Windshield, roadster style, exclusive design Walk-thru windshield

# TOW SPORTS

Ski tow, stainless steel

### COCKPIT

Aerated live well Assist handles, synthetic Beverage holders, synthetic Bow casting platform Bow seats with storage & seat latch Built-in cockpit side storage Casting seats Courtesy light Fiberglass floor w/built-in footrests & drains Glove box Interior, choice of Black & White, or White & Savannah Sand Rod holders & Rod Storage Removable Bow & Stern Cushions Seating, comfort ride bucket seats (2) port and starboard, adjustable Seating, full-width bench seat, storage beneath Ski locker, in-floor, molded fiberglass finish, w/mat Sundeck, aft, converts to casting platform (sterndrive only) Water intrusion management system HELM

Emergency engine shut-off Glastron custom gauges, fog-resistant Steering wheel, non-directional Tilt steering Unique pull-knob switches

### ENGINE / SYSTEMS / DRIVE

Bilge pump, automatic Power steering Power trim and tilt

# ENTERTAINMENT

Stereo, Kicker® AM/FM, MP3 port, and Bluetooth® Connectivity Speakers, 2

# TRAILER

Glastron custom-matched trailer, single axle Disc brakes Tongue, swing-away

# OPTIONS

# HULL AND DECK

Ski/Fish graphics Swim platform mat(s) Swim platform extended, mat Swim platform, extended low-profile Trolling Motor, 12 volt, delete Trolling motor, 24 volt Trolling Motor, Pre-Rig, 24 volt Side windshield wings

# TOW SPORTS

Wakeboard tower, gas assist, Hinging Wakeboard tower Bimini top

# COCKPIT

Bow fill-in cushion(s) \*(Inc. fishing seat fill-in) Cockpit carpet, Tundra Flip-up bucket seat(s)

# HELM

Fish Finder

ENGINE / SYSTEMS / DRIVE

#### Battery Charger Fire extinguishing system

ENTERTAINMENT

Stereo upgrade, subwoofer & aft remote

200 – 240 hp

200 – 250 hp

# POWER

Volvo Penta® sterndrive MerCruiser® sterndrive

#### TRAILER

Galvanized trailer w/GatorHyde finish Spare tire & wheel Trailer delete

# CANVAS

Bimini top w/boot, Sunbrella® Bow cover, Sunbrella® Cockpit cover, Sunbrella®

#### PACKAGES

Convenience Package: Hour meter & depth sounder XL Package: (Includes convenience package) Flip-up bucket seats (2) Snap-in carpet Beverage holders, stainless steel Speaker covers, stainless steel Assist handles, stainless steel Cleats, pull-up, stainless steel Bow scuff plate



16

# GT187 Models

# INCLUDES GT187, GTS187

SPECIFICATIONS	US	METRIC
LOA	19'6"	5.94 m
Beam	7'5"	2.26 m
Fuel Capacity	27 gal	102 L
Draft	14"	36 cm
Maximum Capacity	1200 lbs	544 kg
Persons Capacity	8	7
Approx. Boat & Engine Weight	2040 lbs	925 kg
Trailer Weight	731 lbs	323 kg
Deadrise	20°	20°
Storage Length on Trailer	20'9"	9.33 m
Storage Length on Trailer w/Extended Swim	20'9"	9.33 m
Bridge Clearance	3'9"	1.14 m
Bridge Clearance with Arch/Tower	6'8"	2.03 m
Total Height	4'10"	1.47 m
Total Height on Trailer	6'4"	1.93 m
Total Height on Trailer w/Wakeboard Tower Dn	7'1"	2.16 m
Total Height on Trailer w/Wakeboard Tower Up	9'4"	2.85 m

# RECOMMENDED ENGINE(S)/EQUIPMENT AVG. WEIGHTS

Model	Eng. Type	Boat	Eng.	Fuel	Access.	Trail Wt.
GT187 LBS	Rotax 200HP	1,700	430	162	80	731
GT187 KG	Rotax 149KV	771	195	73	36	323

# PERFORMANCE

	Propeller (Dia x Pitch)		Туре	Тор	Top Speed		Cruise Range	
Power hp (kw)	IN	СМ		MPH	KPH	MI	КМ	
ROTAX 150/112 1.5L INJECTED	6.1	155	SST	33-36	53-58	85	137	
ROTAX 200/149 1.5L SUPERCHARGED	6.26	159	SST	39-42	63-68	85	137	
ROTAX 250/187 1.5L SUPERCHARGED	6.34	161	SST	43-46	69-74	85	137	

Performance and Fuel Flows may vary widely due to Boat Weight, Load, Atmospheric Conditions, Engine Conditions, Weight Distribution, Sea Conditions, Propeller, Boat Bottom Condition, Trim Angle and Operator Technique.

# STANDARDS

### HULL AND DECK

Bow and stern eves, stainless steel Cleats, stainless steel Engine vents, transom-mounted Fiberglass stringers Gel coat, premium, choice of colors, Glastron spear graphics Horn, concealed Meets applicable ABYC, Canadian, ISO and USCG Standards, NMMA and CE certified Navigational lighting Rub rail, rigid white vinyl with chrome insert SSV<sup>®</sup> hull Swim platform(s), integrated, skid-resistant surface Swim platform, extended low-profile Ladder, stainless steel Two-tone deck Windshield, roadster style, exclusive design Walk-thru windshield

# TOW SPORTS

Ski tow, stainless steel

# COCKPIT

- Assist handles, synthetic Beverage holders, synthetic Bow seats with storage & seat latch Built-in cockpit side storage Courtesy light Fiberglass floor w/built-in footrests & drains Glove box Interior, choice of Cognac, Black & White, or White & Savannah Sand Seating, comfort ride buckt seats (2) port and starboard, adjustable
- Seating, full-width bench seat, storage beneath
- Ski locker, in-floor, molded fiberglass finish, w/mat
- Sundeck, aft converts to chaise lounge Swim platform lounge seat(s) Water intrusion management system

### HELM

Emergency engine shut-off Glastron custom gauges, fog-resistant Steering wheel, non-directional Tilt steering Unique pull-knob switches

#### ENGINE / SYSTEMS / DRIVE

Bilge pump, automatic

# **ENTERTAINMENT**

Stereo, Kicker<sup>®</sup> AM/FM, MP3 port, and Bluetooth<sup>®</sup> Connectivity Speakers, 2

# TRAILER

Glastron custom-matched trailer, single axle Disc brakes Tongue, swing-away

# **OPTIONS**

# HULL AND DECK

SSV<sup>®</sup> gel scheme Swim platform mat(s) Side windshield wings

# TOW SPORTS

Wakeboard tower, gas assist, Hinging Wakeboard tower Bimini top

# COCKPIT

Bow fill-in cushion(s) Cockpit carpet, Tundra Cockpit Reed Mat, Dune or Ash Flip-up bucket seat(s)

# HELM

Depth Sounder

ENGINE / SYSTEMS / DRIVE

Fire extinguishing system

#### ENTERTAINMENT

Stereo upgrade, subwoofer & aft remote POWER

150 - 250

#### . . . . . . . .

1.5 L EFI Rotax<sup>®</sup> 4-TEC

### TRAILER

Galvanized trailer w/GatorHyde finish Spare tire & wheel Trailer delete

# CANVAS

Care cover (black) Bimini top w/boot, Sunbrella® Bow cover, Sunbrella® Cockpit cover, Sunbrella®

# PACKAGES

XL Package: (Includes convenience package) Flip-up bucket seats (2) Snap-in carpet Beverage holders, stainless steel Speaker covers, stainless steel Assist handles, stainless steel Cleats, pull-up, stainless steel Bow scuff plate

# STANDARDS

# HULL AND DECK

Bow and stern eyes, stainless steel Cleats, stainless steel Engine vents, transom-mounted Fiberglass stringers GTS gel scheme & graphics Horn, concealed Meets applicable ABYC, Canadian, ISO and USCG Standards, NMMA and CE certified Navigational lighting Rub rail, rigid black vinyl with chrome insert SSV<sup>®</sup> hull Swim platform mat(s) Swim platform(s), integrated, skid-resistant surface Swim platform, extended low-profile Ladder, stainless steel Two-tone deck Windshield, roadster style, exclusive design Walk-thru windshield

# TOW SPORTS

#### Ski tow, stainless steel

# COCKPIT

Assist handles, synthetic Beverage holders, synthetic Bow seats with storage & seat latch Bowit-in cockpit side storage Courtesy light Fiberglass floor w/built-in footrests & drains Glove box GTS cockpit interior Seating, comfort ride bucket seats (2) port and starboard, adjustable Seating, full-width bench seat, storage beneath Ski locker, in-floor, molded fiberglass finish, w/mat

Sundeck, aft converts to chaise lounge Swim platform lounge seat(s) Water intrusion management system

### HELM

Emergency engine shut-off Glastron custom GTS gauges, fog resistant Steering wheel, non-directional Tilt steering Unique pull-knob switches

### ENGINE / SYSTEMS / DRIVE

Bilge pump, automatic

#### **ENTERTAINMENT**

Stereo, Kicker<sup>®</sup> AM/FM, MP3 port, and Bluetooth<sup>®</sup> Connectivity Speakers, 2

# TRAILER

Glastron custom-matched trailer, single axle Disc brakes Tongue, swing-away

# OPTIONS

HULL AND DECK

# Side windshield wings

TOW SPORTS Wakeboard tower, gas assist, Hinging Wakeboard tower Bimini top

### COCKPIT

Bow fill-in cushion(s) Cockpit carpet, Tundra Flip-up bucket seat(s)

# HELM

Depth Sounder

# ENGINE / SYSTEMS / DRIVE

# Fire extinguishing system

ENTERTAINMENT Stereo upgrade, subwoofer & aft remote

150 - 250

# POWER

1.5 L EFI Rotax® 4-TEC

#### TRAILER

Galvanized trailer w/GatorHyde finish Spare tire & wheel Trailer delete

### CANVAS

Care cover (black) Bimini top w/boot, Sunbrella® Bow cover, Sunbrella® Cockpit cover, Sunbrella®

# PACKAGES

XL Package: (Includes convenience package) Flip-up bucket seats (2) Snap-in carpet Beverage holders, stainless steel Speaker covers, stainless steel Assist handles, stainless steel Cleats, pul-up, stainless steel Bow scuff plate



# GT200 Models

# INCLUDES GT200, GTS200, GTSF200

SPECIFICATIONS	US	METRIC
LOA	20'4"	6.20 m
Beam	8'0"	2.24 m
Fuel Capacity	32 gal	121 L
Draft (drive up)	18"	46 cm
Draft (drive down)	35"	89 cm
Maximum Capacity	2200 lbs	998 kg
Persons Capacity	9	7
Approx. Boat & Engine Weight	2450 lbs	1110 kg
Trailer Weight	971 lbs	440 kg
Deadrise	21°	21°
Storage Length on Trailer	22'3"	6.78 m
Bridge Clearance	4'0"	1.22 m
Bridge Clearance with Arch/Tower	6'11"	2.11 m
Total Height	5'3"	1.60 m
Total Height on Trailer	6'6"	1.98 m
Total Height on Trailer w/Wakeboard Tower Dn	7'3"	2.21 m
Total Height on Trailer w/Wakeboard Tower Up	9'6"	2.89 m

# RECOMMENDED ENGINE(S)/EQUIPMENT AVG. WEIGHTS

Model	Eng. Type	Boat	Eng.	Fuel	Access.	Trail Wt.
GT 200 LBS	Merc 150 4S	1930	460	192	150	971
GT 200 KG	Merc 150 4S	875	209	87	68	440

# PERFORMANCE

	Propeller (D	Dia x Pitch)	Туре	Тор	Speed	Cruise	e Range
Power hp (kw)	IN	СМ		MPH	KPH	MI	КМ
EV 135 E-TEC HO/135 hp (101kw)	14 7/8 X 17	38 X 43	AL	42-45	68-72	105	170
EV 150 E-TEC/150 hp (112kw)	14 7/8 X 17	38 X 43	AL	43-46	69-74	105	170
EV 200 E-TEC/200 hp (149kw)	14 1/2 X 19	37 X 48	AL	48-51	77-82	105	170
Merc 150 4S/150 hp (112kw)	15 X 17	38 X 43	AL	43-46	69-74	105	170
Merc 200 Verado/200 hp (149kw)	14 1/2 X 19	37 X 48	AL	48-51	77-82	110	180
Yam F150XB/150 hp (112kw)	14 1/4 X 17	36 X 43	AL	43-46	69-74	105	170
Yam F200XB/200 hp (149kw)	14 1/2 X 17	37 X 43	AL	47-50	76-80	105	170

Performance and Fuel Flows may vary widely due to Boat Weight, Load, Atmospheric Conditions, Engine Conditions, Weight Distribution, Sea Conditions, Propeller, Boat Bottom Condition, Trim Angle and Operator Technique.

# G1200

# **STANDARDS**

#### HULL AND DECK

Bow and stern eyes, stainless steel Cleats, stainless steel Fiberglass stringers Gel coat, premium, choice of colors, Glastron spear graphics Horn, concealed Meets applicable ABYC, Canadian, ISO and USCG Standards, NMMA and CE certified Navigational lighting Rub rail, rigid white vinyl with chrome insert SSV<sup>®</sup> hull Swim platform(s), integrated, skid-resistant surface Ladder, stainless steel Two-tone deck Windshield, roadster style, exclusive design Walk-thru windshield Side windshield wings

# COCKPIT

Assist handles, synthetic Beverage holders, synthetic Bow seats with storage & seat latch Built-in cockpit side storage Cooler, built-in, under bench seat Courtesy light Fiberglass floor w/built-in footrests & drains Glove box Interior, choice of Cognac, Black & White, or White & Savannah Sand Seating, aft seating converts to lounge w/retractable seat Seating, comfort ride bucket seats (2) port and starboard, adjustable

Seating, full-width bench seat, storage beneath

Ski locker, in-floor, molded fiberglass finish. w/mat

Water intrusion management system

# HELM

Emergency engine shut-off Glastron custom gauges, fog-resistant Steering wheel, non-directional Tilt steering Unique pull-knob switches

### ENGINE / SYSTEMS / DRIVE

Bilge pump, automatic Power trim and tilt

### ENTERTAINMENT

Stereo, Kicker® AM/FM, MP3 port, and Bluetooth<sup>®</sup> Connectivity Speakers, 4

### TRAILER

Glastron custom-matched trailer, single axle Disc brakes Tongue, swing-away

# **OPTIONS**

# HULL AND DECK

Docking lights SSV<sup>®</sup> gel scheme Swim platform mat(s) Underwater lighting

# TOW SPORTS

Ski tow pylon Wakeboard tower, gas assist, Hinging Wakeboard tower Bimini top

# COCKPIT

Bow fill-in cushion(s) Cockpit carpet, Tundra Cockpit Reed Mat, Dune or Ash Flip-up bucket seat(s)

# HELM

Hydraulic tilt steering (outboard only, std on 150 hp and up) Steering wheel, upgrade

# **ENTERTAINMENT**

Stereo upgrade, subwoofer & aft remote

# POWER

135 – 200 hp
135 – 200 hp
135 – 200 hp

# TRAILER

Glastron trailer, tandem axle Galvanized trailer w/GatorHyde finish Spare tire & wheel Trailer delete Delete 2nd tandem-axle brakes

# CANVAS

Care cover (black) Bimini top w/boot, Sunbrella® Bow cover, Sunbrella® Cockpit cover, Sunbrella®

# PACKAGES

Convenience Package:

Hour meter & depth sounder XL Package: (Includes convenience package) Flip-up bucket seats (2) Snap-in carpet Beverage holders, stainless steel Speaker covers, stainless steel Assist handles. stainless steel Cleats, pull-up, stainless steel Bow scuff plate

# STANDARDS

# HULL AND DECK

Bow and stern eyes, stainless steel Cleats, stainless steel Fiberglass stringers GTS gel scheme & graphics Horn, concealed Meets applicable ABYC, Canadian, ISO and USCG Standards, NMMA and CE certified Navigational lighting Rub rail, rigid black vinyl with chrome insert SSV<sup>®</sup> hull Swim platform mat(s) Swim platform(s), integrated, skid-resistant surface Ladder. stainless steel Two-tone deck Windshield, roadster style, exclusive design Walk-thru windshield Side windshield wings

### COCKPIT

Assist handles, synthetic Beverage holders, synthetic Bow seats with storage & seat latch Built-in cockpit side storage Cooler, built-in, under bench seat Courtesy light Fiberglass floor w/built-in footrests & drains Glove box GTS cockpit interior Seating, aft seating converts to lounge w/retractable seat Seating, comfort ride bucket seats (2) port and starboard, adjustable

Seating, full-width bench seat, storage beneath

Ski locker, in-floor, molded fiberglass finish, w/mat

Water intrusion management system

# HELM

Emergency engine shut-off Glastron custom GTS gauges, fog resistant Steering wheel, non-directional Tilt steering

Unique pull-knob switches

ENGINE / SYSTEMS / DRIVE

Bilge pump, automatic Power trim and tilt

# ENTERTAINMENT

Stereo, Kicker<sup>®</sup> AM/FM, MP3 port, and Bluetooth<sup>®</sup> Connectivity Speakers, 4

## TRAILER

Glastron custom-matched trailer, single axle Disc brakes Tongue, swing-away

# OPTIONS

HULL AND DECK Docking lights Underwater lighting

# TOW SPORTS

Ski tow pylon Wakeboard tower, gas assist, Hinging Wakeboard tower Bimini top

#### COCKPIT

Bow fill-in cushion(s) Cockpit carpet, Tundra Flip-up bucket seat(s)

# HELM

Hydraulic tilt steering (outboard only, std on 150 hp and up)

# ENTERTAINMENT

Stereo upgrade, subwoofer & aft remote POWER

#### 1000

135 – 200 hp 135 – 200 hp 135 – 200 hp
133 200 lip

# TRAILER

Glastron trailer, tandem axle Galvanized trailer w/GatorHyde finish Spare tire & wheel Trailer delete Delete 2nd tandem-axle brakes

# CANVAS

Care cover (black) Bimini top w/boot, Sunbrella® Bow cover, Sunbrella® Cockpit cover, Sunbrella®

# PACKAGES

Convenience Package: Hour meter & depth sounder XL Package: (includes convenience package) Flip-up bucket seats (2) Snap-in carpet Beverage holders, stainless steel Speaker covers, stainless steel Assist handles, stainless steel Cleats, pul-up, stainless steel Bow scuff plate

# STANDARDS

# HULL AND DECK

Bow and stern eyes, stainless steel Cleats, stainless steel Fiberglass stringers Gel coat, premium, choice of colors, Glastron spear graphics SSV<sup>®</sup> gel scheme Horn, concealed Meets applicable ABYC, Canadian, ISO and USCG Standards, NMMA and CE certified Navigational lighting Rub rail, rigid white vinyl with chrome insert SSV<sup>®</sup> hull Swim platform(s), integrated, skid-resistant surface Ladder, stainless steel Trolling motor, 12 volt Two-tone deck Windshield, roadster style, exclusive design Walk-thru windshield Side windshield wings

# COCKPIT

Aerated live well Assist handles, synthetic Beverage holders, synthetic Bow casting platform Bow seats with storage & seat latch Built-in cockpit side storage Casting seats Courtesy light Fiberglass floor w/built-in footrests & drains Glove box Interior, choice of Black & White, or White & Savannah Sand Rod holders & Rod Storage Removable Bow & Stern Cushions Seating, comfort ride bucket seats (2) port and starboard, adjustable Seating, full-width bench seat, storage beneath

Ski locker, in-floor, molded fiberglass finish, w/mat

Water intrusion management system

# HELM

Emergency engine shut-off Glastron custom gauges, fog-resistant Steering wheel, non-directional Tilt steering Unique pull-knob switches

#### ENGINE / SYSTEMS / DRIVE

Bilge pump, automatic Power trim and tilt

### **ENTERTAINMENT**

Stereo, Kicker<sup>®</sup> AM/FM, MP3 port, and Bluetooth<sup>®</sup> Connectivity Speakers, 4

# TRAILER

Glastron custom-matched trailer, single axle Disc brakes Tongue, swing-away

# OPTIONS

# HULL AND DECK

Docking lights Ski/Fish graphics Trolling Motor, 12 volt, delete Trolling motor, 24 volt Trolling Motor, Pre-Rig, 24 volt Underwater lighting Side windshield wings, Delete

# TOW SPORTS

Ski tow pylon Wakeboard tower, gas assist, Hinging Wakeboard tower Bimini top

#### COCKPIT

Bow fill-in cushion(s) \*(Inc. fishing seat fill-in) Cockpit carpet, Tundra Flip-up bucket seat(s)

# HELM

Fish Finder Hydraulic tilt steering (outboard only, std on 150 hp and up) Steering wheel, upgrade

#### ENGINE / SYSTEMS / DRIVE

Battery Charger

### ENTERTAINMENT

Stereo upgrade, subwoofer & aft remote

## POWER

Evinrude <sup>®</sup> outboard	135 – 200 hp
Mercury <sup>®</sup> outboard	135 – 200 hp
Yamaha <sup>®</sup> outboard	135 – 200 hp

# TRAILER

Glastron trailer, tandem axle Galvanized trailer w/GatorHyde finish Spare tire & wheel Trailer delete Delete 2nd tandem-axle brakes

#### CANVAS

Bimini top w/boot, Sunbrella® Bow cover, Sunbrella® Cockpit cover, Sunbrella®

#### PACKAGES

Convenience Package:

Hour meter & depth sounder XL Package: (Includes convenience package) Flip-up bucket seats (2) Snap-in carpet Beverage holders, stainless steel Speaker covers, stainless steel Assist handles, stainless steel Cleats, pull-up, stainless steel Bow scuff olate

# GTSF200

# INCLUDES GT205, GTS205, GTSF205

SPECIFICATIONS	US	METRIC
LOA	20'6"	6.25 m
LOA w/Extended Swim Platform	23'0"	7.01 m
Beam	8'0"	2.44 m
Fuel Capacity	32 gal	121 L
Draft (drive up)	18"	46 cm
Draft (drive down)	35"	89 cm
Maximum Capacity	1500 lbs	680 kg
Persons Capacity	9	7
Approx. Boat & Engine Weight	3010 lbs	1370 kg
Trailer Weight	971 lbs	440 kg
Deadrise	21°	21°
Storage Length on trailer	23'0"	7.01 m
Storage Length on trailer w/Extended Swim	23'0"	7.01 m
Bridge Clearance	4'0"	1.22 m
Bridge Clearance with Arch/Tower	6'11"	2.11 m
Total Height	5'3"	1.60 m
Total Height on Trailer	6'6"	1.98 m
Height on Trailer w/Wakeboard Tower Dn	7'3"	2.21 m
Height on Trailer w/Wakeboard Tower Up	9'6"	2.89 m

# RECOMMENDED ENGINE(S)/EQUIPMENT AVG. WEIGHTS

Model	Eng. Type	Boat	Eng.	Fuel	Access.	Trail Wt.
GT 205 LBS	VP V6-280/ DI/SX	2100	910	192	150	1155
GT 205 KG	VP V6-280/ DI/SX	952	413	87	68	524

# PERFORMANCE

Propeller (D	)ia x Pitch)	Туре	Тор	Speed	Cruis	e Range
IN	СМ		MPH	KPH	MI	KM
14 1/2 X 19	37 X 48	AL	45-48	72-77	95	155
14 1/2 X 19	37 X 48	AL	49-52	79-84	95	155
14 X 19	36 x 48	SST	54-57	87-92	95	155
14 1/4 X 21	36 X 53	AL	45-48	72-77	105	169
14 1/4 X 21	36 X 53	AL	48-51	77-82	105	169
14 1/4 X 21	36 X 53	AL	52-55	84-89	105	169
14 1/4 X 21	36 X 53	AL	54-57	87-92	105	169
	IN 14 1/2 X 19 14 1/2 X 19 14 1/2 X 19 14 1/4 X 21 14 1/4 X 21 14 1/4 X 21	14 1/2 X 19 37 X 48   14 1/2 X 19 37 X 48   14 1/2 X 19 37 X 48   14 X 19 36 x 48   14 1/4 X 21 36 X 53   14 1/4 X 21 36 X 53   14 1/4 X 21 36 X 53   14 1/4 X 21 36 X 53	IN CM   14 1/2 X 19 37 X 48 AL   14 1/2 X 19 37 X 48 AL   14 1/2 X 19 37 X 48 ST   14 1/2 X 19 36 X 48 SST   14 1/4 X 19 36 X 53 AL   14 1/4 X 21 36 X 53 AL   14 1/4 X 21 36 X 53 AL   14 1/4 X 21 36 X 53 AL	IN CM MPH   14 1/2 X 19 37 X 48 AL 45-48   14 1/2 X 19 37 X 48 AL 49-52   14 X 19 36 x 48 SST 54-57   14 1/4 X 21 36 X 53 AL 45-48   14 1/4 X 21 36 X 53 AL 45-48   14 1/4 X 21 36 X 53 AL 48-51   14 1/4 X 21 36 X 53 AL 48-51	IN CM MPH KPH   14 1/2 X 19 37 X 48 AL 45-48 72-77   14 1/2 X 19 37 X 48 AL 49-52 79-84   14 X 19 36 x 48 SST 54-57 87-92   14 1/4 X 21 36 x 53 AL 45-48 72-77   14 1/4 X 21 36 x 53 AL 45-48 72-77   14 1/4 X 21 36 x 53 AL 45-48 72-77   14 1/4 X 21 36 x 53 AL 48-51 77-82   14 1/4 X 21 36 x 53 AL 52-55 84-89	IN CM MPH KPH MI   14 1/2 X 19 37 X 48 AL 45-48 72-77 95   14 1/2 X 19 37 X 48 AL 49-52 79-84 95   14 1/2 X 19 37 X 48 AL 49-52 79-84 95   14 X 19 36 x 48 SST 54-57 87-92 95   14 1/4 X 21 36 X 53 AL 45-48 72-77 105   14 1/4 X 21 36 X 53 AL 48-51 77-82 105   14 1/4 X 21 36 X 53 AL 52-55 84-89 105

Performance and Fuel Flows may vary widely due to Boat Weight, Load, Atmospheric Conditions, Engine Conditions, Weight Distribution, Sea Conditions, Propeller, Boat Bottom Condition, Trim Angle and Operator Technique.

# STANDARDS

### HULL AND DECK

Bow and stern eves, stainless steel Cleats, stainless steel Engine vents, transom-mounted Fiberglass stringers Gel coat, premium, choice of colors, Glastron spear graphics Horn, concealed Meets applicable ABYC, Canadian, ISO and USCG Standards, NMMA and CE certified Navigational lighting Rub rail, rigid white vinyl with chrome insert SSV<sup>®</sup> hull Swim platform(s), integrated, skid-resistant surface Ladder, stainless steel Two-tone deck Windshield, roadster style, exclusive design Walk-thru windshield Side windshield wings

# TOW SPORTS

Ski tow, stainless steel

# COCKPIT

Assist handles, synthetic Beverage holders, synthetic Bow seats with storage & seat latch Built-in cockpit side storage Cooler, built-in, under bench seat Courtesy light Fiberglass floor w/built-in footrests & drains Glove box Interior, choice of Cognac, Black & White, or White & Savannah Sand Seating, aft seating converts to lounge w/retractable seat Seating, comfort ride bucket seats (2) port and starboard, adjustable Seating, full-width bench seat, storage beneath Ski locker, in-floor, molded fiberglass finish, w/mat Sundeck, aft converts to chaise lounge Walk-thru transom

Water intrusion management system

# HELM

Emergency engine shut-off Glastron custom gauges, fog-resistant Steering wheel, non-directional Tilt steering Unique pull-knob switches

### ENGINE / SYSTEMS / DRIVE

Bilge pump, automatic Power steering Power trim and tilt

# ENTERTAINMENT

Stereo, Kicker<sup>®</sup> AM/FM, MP3 port, and Bluetooth<sup>®</sup> Connectivity Speakers, 4

# TRAILER

Glastron custom-matched trailer, single axle Disc brakes Tongue, swing-away

# OPTIONS

# HULL AND DECK

Docking lights SSV® gel scheme Swim platform mat(s) Swim platform extended, mat Swim platform, extended low-profile Underwater lighting

# TOW SPORTS

Wakeboard tower, gas assist, Hinging Wakeboard tower Bimini top

# COCKPIT

Bow fill-in cushion(s) Cockpit carpet, Tundra Cockpit Reed Mat, Dune or Ash Flip-up bucket seat(s)

# HELM

# Steering wheel, upgrade

ENGINE / SYSTEMS / DRIVE

Fire extinguishing system

# ENTERTAINMENT

Stereo upgrade, subwoofer & aft remote

# POWER

Volvo Penta® sterndrive 200 – 300 hp MerCruiser® sterndrive 200 – 300 hp

# TRAILER

Glastron trailer, tandem axle Galvanized trailer w/GatorHyde finish Spare tire & wheel Trailer delete Delete 2nd tandem-axle brakes

# CANVAS

Care cover (black) Bimini top w/boot, Sunbrella® Bow cover, Sunbrella® Cockpit cover, Sunbrella®

#### PACKAGES

Convenience Package: Hour meter & depth sounder XL Package: (Includes convenience package) Filip-up bucket seats (2) Snap-in carpet Beverage holders, stainless steel Speaker covers, stainless steel Assist handles, stainless steel Cleats, pull-up, stainless steel Bow scuff plate

# GT205

# STANDARDS

# HULL AND DECK

Bow and stern eyes, stainless steel Cleats, stainless steel Engine vents, transom-mounted Fiberglass stringers GTS gel scheme & graphics Horn, concealed Meets applicable ABYC, Canadian, ISO and USCG Standards, NMMA and CE certified Navigational lighting Rub rail, rigid black vinyl with chrome insert SSV<sup>®</sup> hull Swim platform mat(s) Swim platform(s), integrated, skid-resistant surface Ladder, stainless steel Two-tone deck Windshield, roadster style, exclusive design Walk-thru windshield Side windshield wings

# TOW SPORTS

Ski tow, stainless steel

# COCKPIT

Assist handles, synthetic Beverage holders, synthetic Bow seats with storage & seat latch Built-in cockpit side storage Cooler, built-in, under bench seat Courtesy light

- Fiberglass floor w/built-in footrests & drains Glove box
- GTS cockpit interior
- Seating, aft seating converts to lounge w/retractable seat
- Seating, comfort ride bucket seats (2) port and starboard, adjustable
- Seating, full-width bench seat, storage beneath
- Ski locker, in-floor, molded fiberglass finish, w/mat

Sundeck, aft converts to chaise lounge Walk-thru transom

Water intrusion management system

# HELM

Emergency engine shut-off Glastron custom GTS gauges, fog resistant Steering wheel, non-directional Tilt steering Unique pull-knob switches

# ENGINE / SYSTEMS / DRIVE

Bilge pump, automatic Power steering Power trim and tilt

# ENTERTAINMENT

Stereo, Kicker® AM/FM, MP3 port, and Bluetooth® Connectivity Speakers, 4

# TRAILER

Glastron custom-matched trailer, single axle Disc brakes Tongue, swing-away

# OPTIONS

# HULL AND DECK

Docking lights Swim platform, extended low-profile Underwater lighting

# TOW SPORTS

Wakeboard tower, gas assist, Hinging Wakeboard tower Bimini top

# COCKPIT

Bow fill-in cushion(s) Cockpit carpet, Tundra Flip-up bucket seat(s)

ENGINE / SYSTEMS / DRIVE

Fire extinguishing system

#### **ENTERTAINMENT**

Stereo upgrade, subwoofer & aft remote

200 – 300 hp

200 - 300 hp

# POWER

Volvo Penta® sterndrive MerCruiser® sterndrive

# TRAILER

Glastron trailer, tandem axle Galvanized trailer w/GatorHyde finish Spare tire & wheel Trailer delete Delete 2nd tandem-axle brakes

# CANVAS

Care cover (black) Bimini top w/boot, Sunbrella® Bow cover, Sunbrella® Cockpit cover, Sunbrella®

#### PACKAGES

Convenience Package:

Hour meter & depth sounder XL Package: (Includes convenience package) Flip-up bucket seats (2) Snap-in carpet Beverage holders, stainless steel Speaker covers, stainless steel Assist handles, stainless steel Cleats, pull-up, stainless steel Bow scuff olate

# STANDARDS

# HULL AND DECK

Bow and stern eyes, stainless steel Cleats, stainless steel Engine vents, transom-mounted Fiberglass stringers Gel coat, premium, choice of colors, Glastron spear graphics SSV<sup>®</sup> gel scheme Horn, concealed Meets applicable ABYC, Canadian, ISO and USCG Standards, NMMA and CE certified Navigational lighting Rub rail, rigid white vinyl with chrome insert SSV<sup>®</sup> hull Swim platform(s), integrated, skid-resistant surface Ladder, stainless steel Trolling motor, 12 volt Two-tone deck Windshield, roadster style, exclusive design Walk-thru windshield Side windshield wings

# TOW SPORTS

Ski tow, stainless steel

# COCKPIT

Aerated live well Assist handles, synthetic Beverage holders, synthetic Bow casting platform Bow seats with storage & seat latch Built-in cockpit side storage Casting seats Courtesv light Fiberglass floor w/built-in footrests & drains Glove hox Interior, choice of Black & White, or White & Savannah Sand Rod holders & Rod Storage Removable Bow & Stern Cushions Seating, comfort ride bucket seats (2) port and starboard, adjustable Seating, full-width bench seat, storage beneath Ski locker, in-floor, molded fiberglass finish, w/mat Sundeck, aft, converts to casting platform (sterndrive only) Walk-thru transom Water intrusion management system HELM

Emergency engine shut-off Glastron custom gauges, fog-resistant Steering wheel, non-directional Tilt steering Unique pull-knob switches

### ENGINE / SYSTEMS / DRIVE

Bilge pump, automatic Power steering Power trim and tilt

### ENTERTAINMENT

Stereo, Kicker® AM/FM, MP3 port, and Bluetooth® Connectivity Speakers, 4

# TRAILER

Glastron trailer, tandem axle Disc brakes Tongue, swing-away

# OPTIONS

# HULL AND DECK

Docking lights Ski/Fish graphics Swim platform mat(s) Swim platform extended, mat Swim platform, extended low-profile Trolling Motor, 12 volt, delete Trolling motor, 24 volt Trolling Motor, Pre-Rig, 24 volt Underwater lighting

# TOW SPORTS

Wakeboard tower, gas assist, Hinging Wakeboard tower Bimini top

# COCKPIT

Bow fill-in cushion(s) \*(Inc. fishing seat fill-in) Cockpit carpet, Tundra Flip-up bucket seat(s)

# HELM

Fish Finder

ENGINE / SYSTEMS / DRIVE

Battery Charger Fire extinguishing system

### ENTERTAINMENT

Stereo upgrade, subwoofer & aft remote

# POWER

Volvo Penta® sterndrive MerCruiser® sterndrive

200 – 300 hp 200 – 300 hp

# TRAILER

Galvanized trailer w/GatorHyde finish Spare tire & wheel Trailer delete Delete 2nd tandem-axle brakes

# CANVAS

Bimini top w/boot, Sunbrella® Bow cover, Sunbrella® Cockpit cover, Sunbrella®

# PACKAGES

Convenience Package:

Hour meter & depth sounder XL Package: (Includes convenience package) Flip-up bucket seats (2) Snap-in carpet Beverage holders, stainless steel Speaker covers, stainless steel Assist handles, stainless steel Cleats, pull-up, stainless steel Bow scuff plate

# GTSF205

# GT207 Models

# INCLUDES GT207, GTS207

SPECIFICATIONS	US	METRIC
LOA	21'10"	6.55 m
Beam	8'0"	2.44 m
Fuel Capacity	49 gal	185 L
Draft	14"	36 cm
Maximum Capacity	1500 lbs	680 kg
Persons Capacity	9	7
Approx. Boat & Engine Weight	2520 lbs	1140 kg
Trailer Weight	910 lbs	413 kg
Deadrise	21°	21°
Storage Length on trailer	23'0"	7.01 m
Storage Length on trailer w/ extended swim	23'0"	7.01 m
Bridge Clearance	4'0"	1.22 m
Bridge Clearance with arch/tower	6'11"	2.11 m
Total Height	5'3"	1.6 m
Total Height on Trailer	6'6"	1.98 m
Height on Trailer w/Wakeboard tower Dn	7'3"	2.21 m
Height on Trailer w/Wakeboard tower Up	9'6"	2.89 m

# RECOMMENDED ENGINE(S)/EQUIPMENT AVG. WEIGHTS

Model	Eng. Type	Boat	Eng.	Fuel	Access.	Trail Wt.
GT207 LBS	ROTAX 250HP	1,990	430	186	80	834
GT207 KG	ROTAX 187KV	902	195	84	36	378

# PERFORMANCE

	Propeller (Dia x Pitch)		Туре	Top	Speed	Cruise	e Range
Power hp (kw)	IN	СМ		MPH	KPH	MI	КМ
ROTAX 200/149 1.5L SUPERCHARGED	6.26	159	SST	38-41	61-66	85	130
ROTAX 250/187 1.5L SUPERCHARGED HO	6.34	161	SST	41-44	66-71	85	130

Performance and Fuel Flows may vary widely due to Boat Weight, Load, Atmospheric Conditions, Engine Conditions, Weight Distribution, Sea Conditions, Propeller, Boat Bottom Condition, Trim Angle and Operator Technique.

# GT207

# STANDARDS

# HULL AND DECK

Bow and stern eyes, stainless steel Cleats, stainless steel Engine vents, transom-mounted Fiberglass stringers Gel coat, premium, choice of colors, Glastron spear graphics Horn, concealed Meets applicable ABYC, Canadian, ISO and USCG Standards, NMMA and CE certified Navigational lighting Rub rail, rigid white vinyl with chrome insert SSV<sup>®</sup> hull Swim platform(s), integrated, skid-resistant surface Swim platform, extended low-profile Ladder, stainless steel Two-tone deck Windshield, roadster style, exclusive design Walk-thru windshield Side windshield wings

# TOW SPORTS

Ski tow, stainless steel

# COCKPIT

Assist handles, synthetic Beverage holders, synthetic Bow seats with storage & seat latch Built-in cockpit side storage Courtesy light Fiberglass floor w/built-in footrests & drains Glove box Interior, choice of Cognac, Black & White, or White & Savannah Sand Seating, comfort ride bucket seats (2) port and starboard, adjustable Seating, U-shaped bench, storage beneath Ski locker, in-floor, molded fiberglass finish, w/mat Sundeck, aft converts to chaise lounge Swim platform lounge seat(s) Walk-thru transom

Water intrusion management system

# HELM

Emergency engine shut-off Glastron custom gauges, fog-resistant Steering wheel, non-directional Tilt steering Unique pull-knob switches

### ENGINE / SYSTEMS / DRIVE

Bilge pump, automatic

ENTERTAINMENT

Stereo, Kicker® AM/FM, MP3 port, and Bluetooth® Connectivity Speakers, 4

### TRAILER

Glastron custom-matched trailer, single axle Disc brakes Tongue, swing-away

# OPTIONS

# HULL AND DECK

Docking lights SSV<sup>®</sup> gel scheme Swim platform mat(s)

# TOW SPORTS

Wakeboard tower, gas assist, Hinging Wakeboard tower Bimini top

# COCKPIT

Bow fill-in cushion(s) Cockpit carpet, Tundra Cockpit Reed Mat, Dune or Ash Flip-up bucket seat(s)

# HELM

Depth Sounder

ENGINE / SYSTEMS / DRIVE

Fire extinguishing system

# ENTERTAINMENT

Stereo upgrade, subwoofer & aft remote POWER

200 - 250

# 1.5 L EFI Rotax<sup>®</sup> 4-TEC

1.5 L EFI ROLAX<sup>®</sup> 4-TEU

# TRAILER

Galvanized trailer w/GatorHyde finish Spare tire & wheel Trailer delete

# CANVAS

Care cover (black) Bimini top w/boot, Sunbrella® Bow cover, Sunbrella® Cockpit cover, Sunbrella®

# PACKAGES

XL Package: (Includes convenience package) Flip-up bucket seats (2) Snap-in carpet Beverage holders, stainless steel Speaker covers, stainless steel Assist handles, stainless steel Cleats, pull-up, stainless steel Bow scuff plate

# STANDARDS

# HULL AND DECK

Bow and stern eyes, stainless steel Cleats, stainless steel Engine vents, transom-mounted Fiberglass stringers GTS gel scheme & graphics Horn, concealed Meets applicable ABYC, Canadian, ISO and USCG Standards, NMMA and CE certified Navigational lighting Rub rail, rigid black vinyl with chrome insert SSV<sup>®</sup> hull Swim platform mat(s) Swim platform(s), integrated, skid-resistant surface Swim platform, extended low-profile Ladder, stainless steel Two-tone deck Windshield, roadster style, exclusive design Walk-thru windshield Side windshield wings

### TOW SPORTS

Ski tow, stainless steel

# COCKPIT

Assist handles, synthetic Beverage holders, synthetic Bow seats with storage & seat latch Built-in cockpit side storage Courtesy light Fiberglass floor w/built-in footrests & drains Glove box GTS cockpit interior Seating, comfort ride buckt seats (2) port and starboard, adjustable Seating, U-shaped bench, storage beneath

Ski locker, in-floor, molded fiberglass finish, w/mat Sundeck, aft converts to chaise lounge Swim platform lounge seat(s)

Walk-thru transom

Water intrusion management system

### HELM

Emergency engine shut-off Glastron custom GTS gauges, fog resistant Steering wheel, non-directional Tilt steering Unique pull-knob switches

# ENGINE / SYSTEMS / DRIVE

Bilge pump, automatic

# ENTERTAINMENT

Stereo, Kicker<sup>®</sup> AM/FM, MP3 port, and Bluetooth<sup>®</sup> Connectivity Speakers, 4

# TRAILER

IRAILER

Glastron custom-matched trailer, single axle Disc brakes Tongue, swing-away

# OPTIONS

HULL AND DECK

# Docking lights TOW SPORTS

Wakeboard tower, gas assist, Hinging Wakeboard tower Bimini top

#### COCKPIT

Bow fill-in cushion(s) Cockpit carpet, Tundra Flip-up bucket seat(s)

# HELM

Depth Sounder

# ENGINE / SYSTEMS / DRIVE

Fire extinguishing system

# ENTERTAINMENT

Stereo upgrade, subwoofer & aft remote POWER

#### OWER

1.5 L EFI Rotax<sup>®</sup> 4-TEC 200 - 250

## TRAILER


Galvanized trailer w/GatorHyde finish Spare tire & wheel Trailer delete

# CANVAS

Care cover (black) Bimini top w/boot, Sunbrella® Bow cover, Sunbrella® Cockpit cover, Sunbrella®

#### PACKAGES

XL Package: (Includes convenience package) Flip-up bucket seats (2) Snap-in carpet Beverage holders, stainless steel Speaker covers, stainless steel Assist handles, stainless steel Cleats, pull-up, stainless steel Bow scuff plate



# GT225 Models

# INCLUDES GT225, GTS225

SPECIFICATIONS	US	METRIC
LOA	22'0"	6.71 m
Beam	8'4"	2.54 m
Fuel Capacity	40 gal	151 L
Draft (drive up)	17"	43 cm
Draft (drive down)	34"	86 cm
Maximum Capacity	1800 lbs	816 kg
Persons Capacity	11	9
Approx. Boat & Engine Weight	3360 lbs	1520 kg
Trailer Weight	1095 lbs	497 kg
Deadrise	20°	20°
Storage Length on Trailer	23'1"	7.04 m
Bridge Clearance	4'3"	1.30 m
Bridge Clearance with Arch/Tower	6'3"	1.90 m
Total Height	5'4"	1.63 m
Total Height on Trailer	6'10"	2.08 m
Height on Trailer w/Wakeboard Tower Dn	7'6"	2.29 m
Height on Trailer w/Wakeboard Tower Up	9'7"	2.92 m
Potable Water	12 gal	45 L

# RECOMMENDED ENGINE(S)/EQUIPMENT AVG. WEIGHTS

Model	Eng. Type	Boat	Eng.	Fuel	Access.	Trail Wt.
GT 225 LBS	VP V8-300/ DI/DP	2300	1010	240	150	1095
GT 225 KG	VP V8-300/ DI/DP	1040	458	109	68	497

# PERFORMANCE

	Propeller (E	)ia x Pitch)	Туре	Тор	Speed	Cruise	e Range
Power hp (kw)	IN	СМ		MPH	KPH	MI	КМ
MC 4.5 L/A/250 hp (186kw)	14 1/2 X 19	37 x 48	AL	41-44	66-71	125	201
MC 6.2L 300/B1 (224kw)	15 1/2 X 17	39 X 43	SST	50-53	81-85	130	210
MC 6.2L 300/B3 (224kw)	24P	61	SST	51-54	82-87	130	210
VP V6-240/DI/SX (179kw)	14 1/2 X 19	37 X 48	AL	46-49	74-79	140	225
VP V6-280/DI/SX (209kw)	14 1/4 X 21	36 X 53	AL	48-51	77-82	140	225
VP V6-280/DI/DP (209kw)	FH4	FH4	SST	49-52	79-84	140	225
VP V8-300/DI/SX(224kw)	15 X 17	38 X 43	AL	50-53	81-97	130	210
VP V8-300/DI/DP (224kw)	FH5	FH5	SST	51-54	82-87	140	225

Performance and Fuel Flows may vary widely due to Boat Weight, Load, Atmospheric Conditions, Engine Conditions, Weight Distribution, Sea Conditions, Propeller, Boat Bottom Condition, Trim Angle and Operator Technique.

# GT225

# STANDARDS

### HULL AND DECK

Anchor locker w/rope storage Bow and stern eyes, stainless steel Cleats, stainless steel Engine vents, transom-mounted Fiberglass stringers Gel coat, premium, choice of colors, Glastron spear graphics Horn. concealed Meets applicable ABYC, Canadian, ISO and USCG Standards. NMMA and CE certified Navigational lighting Rub rail, rigid white vinyl with chrome insert SSV<sup>®</sup> hull Swim platform(s), integrated, skid-resistant surface Ladder. stainless steel Two-tone deck Windshield, roadster style, exclusive design Walk-thru windshield Side windshield wings

# TOW SPORTS

Ski tow, stainless steel

#### COCKPIT

Assist handles, synthetic Beverage holders, synthetic Bow seats with storage & seat latch Built-in cockpit side storage Courtesy light Fiberglass floor w/built-in footrests & drains Glove box Interior, choice of Cognac, Black & White, or White & Savannah Sand Seating, comfort ride bucket seats (2) port and starboard, adjustable Seating, U-shaped bench, storage beneath Ski locker, in-floor, molded fiberglass finish, w/mat Sundeck, aft converts to chaise lounge Sundeck, aft, chaise lounge & aft facing seat Walk-thru transom

Water intrusion management system

# HELM

Emergency engine shut-off Glastron custom gauges, fog-resistant Steering wheel, non-directional Tilt steering Unique pull-knob switches

### ENGINE / SYSTEMS / DRIVE

Bilge pump, automatic Power steering Power trim and tilt

#### **ENTERTAINMENT**

Stereo, Kicker<sup>®</sup> AM/FM, MP3 port, and Bluetooth<sup>®</sup> Connectivity Speakers, 4

### TRAII FR

Glastron trailer, tandem axle Disc brakes Tongue, swing-away

# OPTIONS

# HULL AND DECK

Docking lights SSV<sup>®</sup> gel scheme Swim platform mat(s) Swim platform extended, mat Swim platform, extended low-profile Transom shower Underwater lighting

# TOW SPORTS

Wakeboard tower, gas assist, Hinging Wakeboard tower Bimini top

# COCKPIT

Bow fill-in cushion(s) Cockpit carpet, Tundra Cockpit Reed Mat, Dune or Ash Flip-up bucket seat(s) Table w/mount

# HELM

Steering wheel, upgrade

ENGINE / SYSTEMS / DRIVE

Fire extinguishing system

ENTERTAINMENT

Stereo upgrade, subwoofer & aft remote

# POWER

Volvo Penta® sterndrive 240 – 300 hp MerCruiser® sterndrive 220 – 300 hp

### TRAILER

Galvanized trailer w/GatorHyde finish Spare tire & wheel Trailer delete Delete 2nd tandem-axle brakes

# CANVAS

Care cover (black) Bimini top w/boot, Sunbrella® Bow cover, Sunbrella® Cockpit cover, Sunbrella®

# PACKAGES

Convenience Package: Hour meter & depth sounder XL Package: (Includes convenience package) Flip-up bucket seats (2) Snap-in carpet Beverage holders, stainless steel Speaker covers, stainless steel Assist handles, stainless steel Cleats, pull-up, stainless steel Bow scuff plate

# STANDARDS

# HULL AND DECK

Anchor locker w/rope storage Bow and stern eyes, stainless steel Cleats, stainless steel Engine vents, transom-mounted Fiberglass stringers GTS gel scheme & graphics Horn, concealed Meets applicable ABYC, Canadian, ISO and USCG Standards, NMMA and CE certified Navigational lighting Rub rail, rigid black vinyl with chrome insert SSV<sup>®</sup> hull Swim platform mat(s) Swim platform(s), integrated, skid-resistant surface Ladder, stainless steel Two-tone deck Windshield, roadster style, exclusive design Walk-thru windshield Side windshield wings

# TOW SPORTS

Ski tow, stainless steel

#### COCKPIT

Assist handles, synthetic Beverage holders, synthetic Bow seats with storage & seat latch Built-in cockpit side storage Courtesy light Fiberglass floor w/built-in footrests & drains Glove box GTS cockpit interior Seating, comfort ride buckt seats (2) port and starboard, adjustable Seating. U-shaped bench, storage beneath

Ski locker, in-floor, molded fiberglass finish, w/mat

Sundeck, aft converts to chaise lounge Sundeck, aft, chaise lounge & aft facing seat Walk-thru transom

Water intrusion management system

# HELM

Emergency engine shut-off Glastron custom GTS gauges, fog resistant Steering wheel, non-directional Tilt steering Unique pull-knob switches

### ENGINE / SYSTEMS / DRIVE

Bilge pump, automatic Power steering Power trim and tilt

#### **ENTERTAINMENT**

Stereo, Kicker<sup>®</sup> AM/FM, MP3 port, and Bluetooth<sup>®</sup> Connectivity Speakers, 4

# TRAILER

Glastron trailer, tandem axle Disc brakes Tongue, swing-away

# OPTIONS

# HULL AND DECK

Docking lights Swim platform, extended low-profile Transom shower Underwater lighting

# TOW SPORTS

Wakeboard tower, gas assist, Hinging Wakeboard tower Bimini top

# COCKPIT

Bow fill-in cushion(s) Cockpit carpet, Tundra Flip-up bucket seat(s) Table w/mount

#### ENGINE / SYSTEMS / DRIVE

# Fire extinguishing system

ENTERTAINMENT

Stereo upgrade, subwoofer & aft remote

#### POWER

Volvo Penta® sterndrive 240 – 300 hp MerCruiser® sterndrive 220 – 300 hp

# TRAILER

Galvanized trailer w/GatorHyde finish Spare tire & wheel Trailer delete Delete 2nd tandem-axle brakes


#### CANVAS

Care cover (black) Bimini top w/boot, Sunbrella® Bow cover, Sunbrella® Cockpit cover, Sunbrella®

# PACKAGES

#### Convenience Package:

- Hour meter & depth sounder XL Package: (Includes convenience package) Flip-up bucket seats (2) Snap-in carpet Beverage holders, stainless steel Speaker covers, stainless steel Assist handles, stainless steel
- Cleats, pull-up, stainless steel Bow scuff plate



# GT229 Models

# INCLUDES GT229, GTS229

SPECIFICATIONS	US	METRIC
LOA	22'0"	6.71 m
Beam	8'4"	2.54 m
Fuel Capacity	40 gal	151 L
Draft (drive up)	17"	43 cm
Draft (drive down)	34"	86 cm
Maximum Capacity	1600 lbs	726 kg
Persons Capacity	9	8
Approx. Boat & Engine Weight	3650 lbs	1560 kg
Trailer Weight	1095 lbs	497 kg
Deadrise	20°	20°
Storage Length on Trailer	23'1"	7.04 m
Bridge Clearance	4'6"	1.37 m
Bridge Clearance with Arch/Tower	6'6"	1.98 m
Total Height	5'7"	1.70 m
Total Height on Trailer	7'1"	2.16 m
Total Height on Trailer w/Wakeboard Tower Dn	7'10"	2.39 m
Total Height on Trailer w/Wakeboard Tower Up	9'6"	2.90 m
Potable Water (standard or optional)	12 gal	45 L

# RECOMMENDED ENGINE(S)/EQUIPMENT AVG. WEIGHTS

Model	Eng. Type	Boat	Eng.	Fuel	Access.	Trail Wt.
GT 229 LBS	VP V8-300/ DI/DP	2300	1010	240	150	1095
GT 229 KG	VP V8-300/ DI/DP	1040	458	109	68	497

# PERFORMANCE

	Propeller (D	)ia x Pitch)	Туре	Тор	Speed	Cruise	e Range
Power hp (kw)	IN	СМ		MPH	KPH	MI	ΚМ
MC 4.5 L/A/250 hp (186kw)	14 1/2 X 19	37 x 48	AL	41-44	66-71	125	201
MC 6.2L 300/B1 (224kw)	15 1/2 X 17	39 X 43	SST	50-53	81-85	130	210
MC 6.2L 300/B3 (224kw)	24P	61	SST	51-54	82-87	130	210
VP V6-240/DI/SX (179kw)	14 1/2 X 19	37 X 48	AL	46-49	74-79	140	225
VP V6-280/DI/SX (209kw)	14 1/4 X 21	36 X 53	AL	48-51	77-82	140	225
VP V6-280/DI/DP (209kw)	FH4	FH4	SST	49-52	79-84	140	225
VP V8-300/DI/SX(224kw)	15 X 17	38 X 43	AL	50-53	81-97	130	210
VP V8-300/DI/DP (224kw)	FH5	FH5	SST	51-54	82-87	140	225

Performance and Fuel Flows may vary widely due to Boat Weight, Load, Atmospheric Conditions, Engine Conditions, Weight Distribution, Sea Conditions, Propeller, Boat Bottom Condition, Trim Angle and Operator Technique.

# STANDARDS

# HULL AND DECK

Anchor locker w/rope storage Bow and stern eyes, stainless steel Cleats, stainless steel Engine vents, transom-mounted Fiberglass stringers Gel coat, premium, choice of colors, Glastron spear graphics Horn, concealed Meets applicable ABYC, Canadian, ISO and USCG Standards. NMMA and CE certified Navigational lighting Rub rail, rigid white vinyl with chrome insert SSV® hull Swim platform(s), integrated, skid-resistant surface Ladder. stainless steel Two-tone deck Windshield, roadster style, exclusive design Walk-thru windshield Side windshield wings

# TOW SPORTS

Ski tow, stainless steel

#### COCKPIT

Assist handles, synthetic Beverage holders, synthetic Built-in cockpit side storage Courtesy light Fiberglass floor w/built-in footrests & drains Glove box Interior, choice of Cognac, Black & White, or White & Savannah Sand Seating, comfort ride bucket seats (2) port and starboard, adjustable Seating, U-shaped bench, storage beneath

Sundeck, aft converts to chaise lounge Sundeck, aft, chaise lounge & aft facing seat Walk-thru transom Water intrusion management system

### CABIN

### Berth

# HELM

Emergency engine shut-off Glastron custom gauges, fog-resistant Steering wheel, non-directional Tilt steering Unique pull-knob switches

#### ENGINE / SYSTEMS / DRIVE

Bilge pump, automatic Power steering Power trim and tilt

#### ENTERTAINMENT

Stereo, Kicker<sup>®</sup> AM/FM, MP3 port, and Bluetooth<sup>®</sup> Connectivity Speakers, 4

### TRAILER

Glastron trailer, tandem axle Disc brakes Tongue, swing-away

# OPTIONS

# HULL AND DECK

Bow anchor roller Bow rails, stainless steel Docking lights SSV\* gel scheme Swim platform mat(s) Swim platform extended mat Swim platform, extended low-profile Transom shower Underwater lighting Windlass w/rope, chain and anchor

### TOW SPORTS

Wakeboard tower, gas assist, Hinging Wakeboard tower Bimini top

# COCKPIT

Cockpit carpet, Tundra Cockpit Reed Mat, Dune or Ash Flip-up bucket seat(s) Table w/mount

# CABIN

Porta pottie Pump out, Porta pottie

# ENGINE / SYSTEMS / DRIVE

Fire extinguishing system

# ENTERTAINMENT

Stereo upgrade, subwoofer & aft remote

# POWER

Volvo Penta® sterndrive 240 - 300 hp MerCruiser® sterndrive 220 - 300 hp

# TRAILER

Galvanized trailer w/GatorHyde finish Spare tire & wheel Trailer delete Delete 2nd tandem-axle brakes

# CANVAS

Bimini top w/boot, Sunbrella® Cockpit cover, Sunbrella® Camper canvas, Sunbrella®

# PACKAGES

Convenience Package: Hour meter & depth sounder XL Package: (Includes convenience package) Flip-up bucket seats (2) Snap-in carpet Beverage holders, stainless steel Speaker covers, stainless steel Assist handles, stainless steel Cleats, pull-up, stainless steel Bow scuff plate

# GT229

# STANDARDS

# HULL AND DECK

Anchor locker w/rope storage Bow and stern eyes, stainless steel Cleats, stainless steel Engine vents, transom-mounted Fiberglass stringers GTS gel scheme & graphics Horn, concealed Meets applicable ABYC, Canadian, ISO and USCG Standards, NMMA and CE certified Navigational lighting Rub rail, rigid black vinyl with chrome insert SSV<sup>®</sup> hull Swim platform mat(s) Swim platform(s), integrated, skid-resistant surface Ladder, stainless steel Two-tone deck Windshield, roadster style, exclusive design Walk-thru windshield Side windshield wings

# TOW SPORTS

Ski tow, stainless steel

# COCKPIT

Assist handles, synthetic Beverage holders, synthetic Bill-in cockpit side storage Courtesy light Fiberglass floor w/built-in footrests & drains Glove box GTS cockpit interior Seating, comfort ride buckt seats (2) port and starboard, adjustable Seating, U-shaped bench, storage beneath Sundeck, aft converts to chaise lounge Sundeck, aft, chaise lounge & aft facing seat Walk-thru transom

Water intrusion management system

# CABIN

### Berth

#### HELM

Emergency engine shut-off Glastron custom GTS gauges, fog resistant Steering wheel, non-directional Tilt steering Unique pull-knob switches

# ENGINE / SYSTEMS / DRIVE

Bilge pump, automatic Power steering Power trim and tilt

#### **ENTERTAINMENT**

Stereo, Kicker<sup>®</sup> AM/FM, MP3 port, and Bluetooth<sup>®</sup> Connectivity Speakers, 4

# TRAILER

Glastron trailer, tandem axle Disc brakes Tongue, swing-away

# OPTIONS

# HULL AND DECK

Bow anchor roller Bow rails, stainless steel Docking lights Swim platform, extended low-profile Transom shower Underwater lighting Windlass w/rope, chain and anchor

### TOW SPORTS

Wakeboard tower, gas assist, Hinging Wakeboard tower Bimini top

# COCKPIT

Cockpit carpet, Tundra Flip-up bucket seat(s) Table w/mount

# CABIN

Porta pottie Pump out, Porta pottie

ENGINE / SYSTEMS / DRIVE

# Fire extinguishing system

#### ENTERTAINMENT

Stereo upgrade, subwoofer & aft remote

# POWER

Volvo Penta<sup>®</sup> sterndrive 240 – 300 hp MerCruiser<sup>®</sup> sterndrive 220 – 300 hp

# TRAILER

Galvanized trailer w/GatorHyde finish Spare tire & wheel Trailer delete Delete 2nd tandem-axle brakes

## CANVAS

Bimini top w/boot, Sunbrella® Cockpit cover, Sunbrella® Camper canvas, Sunbrella®

#### PACKAGES

#### Convenience Package:

Hour meter & depth sounder XL Package: (Includes convenience package) Flip-up bucket seats (2) Snap-in carpet Beverage holders, stainless steel Speaker covers, stainless steel Assist handles, stainless steel Cleats, pull-up, stainless steel Bow scuff plate



# GT240 Models

# INCLUDES GT240, GTS 240

SPECIFICATIONS	US	METRIC
LOA	24'	7.32 m
Beam	8'4"	2.54 m
Fuel Capacity	52 gal	197 L
Draft (drive up)	15"	38 cm
Draft (drive down)	31"	79 cm
Maximum Capacity	3000 lbs	1,360 kg
Persons Capacity	13	12 CE
Approx. Boat & Engine Weight	4030 lbs	1830 KG
Trailer Weight	1420 lbs	644 kg
Deadrise	20°	20°
Storage Length on Trailer	27'4"	8.33 m
Bridge Clearance	4'8"	1.42 m
Bridge Clearance with Tower	7'6"	2.29 m
Total Height	5'10"	1.78 m
Total Height on Trailer	7'7"	2.31 m
Total Height on Trailer w/Wakeboard Tower Dn	8'3"	2.51 m
Total Height on Trailer w/Wakeboard Tower Up	10'5"	3.18 m
Potable Water (standard or optional)	12 gal	45 L

# RECOMMENDED ENGINE(S)/EQUIPMENT AVG. WEIGHTS

Model	Eng. Type	Boat	Eng.	Fuel	Access.
GT240 LBS	EV 250 G2	3420	570	310	150
GT240 KG	EV 250 G2	1550	259	142	68

# PERFORMANCE

	Propeller (D	lia x Pitch)	Туре	Тор	Speed	Cruise	e Range
Power hp (kw)	IN	СМ		MPH	KPH	MI	КМ
EV 200 E-TEC/200 hp (149kw)	14 3/4 X 17	37 X 43	SST	42-45	68-72	160	260
EV 250 E-TEC G2/250 hp (187kw)	14 3/4 X 17	37 X 43	SST	47-50	76-81	160	260
EV 300 E-TEC G2/300 hp (224kw)	15 X 18	38 X 46	SST	51-54	82-87	160	260
Merc 200 Verado/200 hp (149kw)	15 1/2 X 17	39 X 43	SST	42-45	68-72	160	260
Merc 250 Verado/250 hp (187kw)	15 1/2 X 17	39 X 43	SST	47-50	76-81	160	260
Merc 300 Verado/300 hp (224kw)	15 1/2 X 17	39 X 43	SST	50-53	81-85	160	260

Performance and Fuel Flows may vary widely due to Boat Weight, Load, Atmospheric Conditions, Engine Conditions, Weight Distribution, Sea Conditions, Propeller, Boat Bottom Condition, Trim Angle and Operator Technique.

# STANDARDS

### HULL AND DECK

Anchor locker w/rope storage Bow and stern eyes, stainless steel Cleats, stainless steel Fiberglass stringers Gel coat, premium, choice of colors, Glastron spear graphics Horn, concealed Meets applicable ABYC, Canadian, ISO and USCG Standards, NMMA and CE certified Navigational lighting Rub rail, rigid white vinyl with chrome insert SSV<sup>®</sup> hull Swim platform(s), integrated, skid-resistant surface Ladder, stainless steel Two-tone deck Windshield, roadster style, exclusive design Walk-thru windshield Side windshield wings

# COCKPIT

Assist handles, synthetic Beverage holders, synthetic Bow seats with storage & seat latch Built-in cockpit side storage Changing room/Head compartment, enclosed Cooler, built-in, under bench seat Courtesy light Fiberglass floor w/built-in footrests & drains Glove box Interior, choice of Cognac, Black & White, or White & Savannah Sand Seating, comfort ride bucket seats (2)

port and starboard, adjustable Seating, U-shaped bench, storage beneath

Ski locker, in-floor, molded fiberglass finish, w/mat

Sundeck, aft converts to chaise lounge Sundeck, aft, chaise lounge & aft facing seat

Walk-thru transom Water intrusion management system

### HELM

Emergency engine shut-off Glastron custom gauges, fog-resistant Hydraulic tilt steering (outboard only, std on 150 hp and up) Steering wheel, non-directional Tilt steering Unique pull-knob switches

### ENGINE / SYSTEMS / DRIVE

Bilge pump, automatic Power trim and tilt

### **ENTERTAINMENT**

Stereo, Kicker<sup>®</sup> AM/FM, MP3 port, and Bluetooth<sup>®</sup> Connectivity Speakers, 4

#### TRAILER

Glastron trailer, tandem axle Disc brakes Tongue, swing-away

# OPTIONS

# HULL AND DECK

Docking lights SSV® gel scheme Swim platform mat(s) Transom shower Underwater lighting

# TOW SPORTS

Wakeboard tower, gas assist, Hinging Wakeboard tower Bimini top

COCKPIT

Bow fill-in cushion(s) Cockpit carpet, Tundra Cockpit Reed Mat, Dune or Ash Enclosed Head w/ Sink, Porta pottie, Port Window Flip-up bucket seat(s) Table w/mount

# CABIN

Pump out, Porta pottie

# HELM

Depth Sounder Steering wheel, upgrade

### ENTERTAINMENT

Stereo upgrade, subwoofer & aft remote

200 – 300 hp

200 – 300 hp

# POWER

Evinrude® outboard Mercury® outboard

TRAILER

#### Galvanized trailer w/GatorHyde finish Spare tire & wheel Trailer delete

# CANVAS

Bimini top w/boot, Sunbrella® Bow cover, Sunbrella® Cockpit cover, Sunbrella®

#### PACKAGES

XL Package: (Includes convenience package) Flip-up bucket seats (2) Snap-in carpet Beverage holders, stainless steel Speaker covers, stainless steel Assist handles, stainless steel Cleats, pull-up, stainless steel Bow scuff plate

# STANDARDS

# HULL AND DECK

Anchor locker w/rope storage Bow and stern eyes, stainless steel Cleats, stainless steel Fiberglass stringers GTS gel scheme & graphics Horn, concealed Meets applicable ABYC, Canadian, ISO and USCG Standards, NMMA and CE certified Navigational lighting Rub rail, rigid black vinyl with chrome insert SSV<sup>®</sup> hull Swim platform mat(s) Swim platform(s), integrated, skid-resistant surface Ladder, stainless steel Two-tone deck Windshield, roadster style, exclusive design Walk-thru windshield Side windshield wings

# COCKPIT

Assist handles, synthetic Beverage holders, synthetic Bow seats with storage & seat latch Built-in cockpit side storage Changing room/Head compartment, enclosed Cooler, built-in, onder bench seat Courtesy light Fiberglass floor w/built-in footrests & drains Glove box GTS cockpit interior Seating, comfort ride bucket seats (2) port and starboard, adjustable Seating, U-shaped bench, storage beneath Ski locke, in-floor, molded fiberglass finish,

w/mat Sundeck, aft converts to chaise lounge Sundeck, aft, chaise lounge & aft facing seat

Walk-thru transom Water intrusion management system

# HELM

Emergency engine shut-off Glastron custom GTS gauges, fog resistant Hydraulic tilt steering (outboard only, std on 150 hp and up) Steering wheel, non-directional Tilt steering Unique pull-knob switches

# ENGINE / SYSTEMS / DRIVE

Bilge pump, automatic Power trim and tilt

# ENTERTAINMENT

Stereo, Kicker® AM/FM, MP3 port, and Bluetooth® Connectivity Speakers, 4

# TRAILER

Glastron trailer, tandem axle Disc brakes Tongue, swing-away

# OPTIONS HULL AND DECK

Docking lights Transom shower Underwater lighting

# TOW SPORTS

Wakeboard tower, gas assist, Hinging Wakeboard tower Bimini top

# COCKPIT

Bow fill-in cushion(s) Cockpit carpet, Tundra Enclosed Head w/ Sink, Porta pottie, Port Window Flip-up bucket seat(s) Table w/mount

# CABIN

Pump out, Porta pottie

#### HELM

Depth Sounder

# ENTERTAINMENT

Stereo upgrade, subwoofer & aft remote POWER

200 – 300 hp

200 – 300 hp

#### OWER

Evinrude® outboard Mercury® outboard

# TRAILER


Galvanized trailer w/GatorHyde finish Spare tire & wheel Trailer delete

# CANVAS

Bimini top w/boot, Sunbrella® Bow cover, Sunbrella® Cockpit cover, Sunbrella®

#### PACKAGES

XL Package: (Includes convenience package) Flip-up bucket seats (2) Snap-in carpet Beverage holders, stainless steel Speaker covers, stainless steel Assist handles, stainless steel Cleats, pull-up, stainless steel Bow scuff plate



# GT245 Models

# INCLUDES GT245, GTS245

SPECIFICATIONS	US	METRIC
LOA	24'0"	7.32 m
Beam	8'4"	2.54 m
Fuel Capacity	52 gal	151 L
Draft (drive up)	17"	43 cm
Draft (drive down)	34"	86 cm
Maximum Capacity	2250 lbs	1020 kg
Persons Capacity	13	11
Approx. Boat & Engine Weight	3980 lbs	1800 kg
Trailer Weight	1420 lbs	644 kg
Deadrise	20°	20°
Storage Length on Trailer	25'3"	7.70 m
Bridge Clearance	4'6"	1.37 m
Bridge Clearance with Tower	7'4"	2.24 m
Total Height	5'10"	1.78 m
Total Height on Trailer	7'7"	2.31 m
Total Height on Trailer w/Wakeboard Tower Dn	8'3"	2.51 m
Total Height on Trailer w/Wakeboard Tower Up	10'5"	3.18 m
Potable Water (standard or optional)	12 gal	45 L

# RECOMMENDED ENGINE(S)/EQUIPMENT AVG. WEIGHTS

Model	Eng. Type	Boat	Eng.	Fuel	Access.	Trail Wt.
GT245 LBS	VP V8-350/DI/DP	2980	1000	310	150	1505
GT245 KG	VP V8-350/DI/DP	1350	454	141	68	683

# PERFORMANCE

	Propeller (D	)ia x Pitch)	Туре	Тор	Speed	Cruise	e Range
Power hp (kw)	IN	СМ		MPH	KPH	MI	КМ
MC 4.5 L 250/A (186kw)	15 1/4 X 15	39 X 38	AL	38-41	61-66	145	235
MC 6.2L 300/B3 (224kw)	26P	26P	SST	48-51	77-82	150	240
MC 6.2L 350/B3 (261 kw)	26P	26P	SST	51-54	82-87	150	240
MC 8.2MPI/B3/380hp (283kw)	26P	26P	SST	53-56	85-90	145	235
VP V6-240/DI/SX (179kw)	15 X 17	38 X 43	AL	40-43	64-69	145	235
VP V6-280/DI/SX (209kw)	14 1/2 X 19	37 X 48	AL	43-46	69-77	150	240
VP V6-280/DI/DP (209kw)	FH5	FH5	SST	44-47	71-76	160	255
VP V8-300C/DI/DP (224kw)	FH5	FH5	SST	48-51	77-82	160	255
VP V8-350C/DI/DP (261 kw)	FH5	FH5	SST	51-54	82-87	160	255
VP V8-380/DP (283kw)	FH5	FH5	SST	53-56	85-90	150	240

Performance and Fuel Flows may vary widely due to Boat Weight, Load, Atmospheric Conditions, Engine Conditions, Weight Distribution, Sea Conditions, Propeller, Boat Bottom Condition, Trim Angle and Operator Technique.

# STANDARDS

#### HULL AND DECK

Anchor locker w/rope storage Bow and stern eyes, stainless steel Cleats, stainless steel Engine vents, transom-mounted Fiberglass stringers Gel coat, premium, choice of colors, Glastron spear graphics Horn, concealed Meets applicable ABYC, Canadian, ISO and USCG Standards. NMMA and CE certified Navigational lighting Rub rail, rigid white vinyl with chrome insert SSV<sup>®</sup> hull Swim platform(s), integrated, skid-resistant surface Ladder, stainless steel Two-tone deck Windshield, roadster style, exclusive design Walk-thru windshield Side windshield wings

### TOW SPORTS

Ski tow, stainless steel

#### COCKPIT

Assist handles, synthetic Beverage holders, synthetic Bow seats with storage & seat latch Built-in cockpit side storage Changing room/Head compartment, enclosed Courtesy light Fiberglass floor w/built-in footrests & drains Glove box Interior, choice of Cognac, Black & White, or White & Savannah Sand Seating, comfort ride bucket seats (2) port and starboard, adjustable Seating, U-shaped bench, storage beneath Ski locker, in-floor, molded fiberglass finish, w/mat Sundeck, aft converts to chaise lounge

Sundeck, aft converts to chaise lounge Sundeck, aft, chaise lounge & aft facing seat Walk-thru transom Water intrusion management system

### HELM

Emergency engine shut-off Glastron custom gauges, fog-resistant Steering wheel, non-directional Tilt steering Unique pull-knob switches

# ENGINE / SYSTEMS / DRIVE

Bilge pump, automatic Power steering

# Power trim and tilt ENTERTAINMENT

Stereo, Kicker® AM/FM, MP3 port, and Bluetooth® Connectivity Speakers, 4

### TRAILER

Glastron trailer, tandem axle Disc brakes Tongue, swing-away

# OPTIONS

# HULL AND DECK

Docking lights SSV<sup>®</sup> gel scheme Swim platform mat(s) Swim platform extended, mat Swim platform, extended low-profile Transom shower Underwater lighting

# TOW SPORTS

Wakeboard tower, gas assist, Hinging Wakeboard tower Bimini top

#### COCKPIT

Bow fill-in cushion(s) Cockpit carpet, Tundra Cockpit Reed Mat, Dune or Ash Enclosed Head w/ Sink, Porta pottie, Port Window Flip-up bucket seat(s) Table w/mount

# CABIN

Pump out, Porta pottie

# HELM

Steering wheel, upgrade

ENGINE / SYSTEMS / DRIVE

Fire extinguishing system

# ENTERTAINMENT

Stereo upgrade, subwoofer & aft remote POWER

Volvo Penta® sterndrive 240 – 380 hp MerCruiser® sterndrive 250 – 350 hp

### TRAILER

Galvanized trailer w/GatorHyde finish Spare tire & wheel Trailer delete

### CANVAS

Bimini top w/boot, Sunbrella® Bow cover, Sunbrella® Cockpit cover, Sunbrella®

# PACKAGES

Convenience Package: Hour meter & depth sounder XL Package: (Includes convenience package) Flip-up bucket seats (2) Snap-in carpet Beverage holders, stainless steel Speaker covers, stainless steel Assist handles, stainless steel Cleats, pull-up, stainless steel Bow scuff plate

# GT245

# **STANDARDS**

# HULL AND DECK

Anchor locker w/rope storage Bow and stern eyes, stainless steel Cleats, stainless steel Engine vents, transom-mounted Fiberglass stringers GTS gel scheme & graphics Horn, concealed Meets applicable ABYC, Canadian, ISO and USCG Standards, NMMA and CE certified Navigational lighting Rub rail, rigid black vinyl with chrome insert SSV<sup>®</sup> hull Swim platform mat(s) Swim platform(s), integrated, skid-resistant surface Ladder, stainless steel Two-tone deck Windshield, roadster style, exclusive design Walk-thru windshield Side windshield wings

# TOW SPORTS

Ski tow, stainless steel

# COCKPIT

Assist handles, synthetic Beverage holders, synthetic Bow seats with storage & seat latch Built-in cockpit side storage Changing room/Head compartment, enclosed Courtesy light Fiberglass floor w/built-in footrests & drains Glove box GTS cockpit interior

Seating, comfort ride bucket seats (2) port and starboard, adjustable

Seating, U-shaped bench, storage beneath Ski locker, in-floor, molded fiberglass finish, w/mat

Sundeck, aft converts to chaise lounge Sundeck, aft, chaise lounge & aft facing seat Walk-thru transom Water intrusion management system

# HELM

Emergency engine shut-off Glastron custom GTS gauges, fog resistant Steering wheel, non-directional Tilt steering Unique pull-knob switches

ENGINE / SYSTEMS / DRIVE

Bilge pump, automatic Power steering Power trim and tilt

# **ENTERTAINMENT**

Stereo, Kicker® AM/FM, MP3 port, and Bluetooth<sup>®</sup> Connectivity Speakers, 4

# TRAILER

Glastron trailer, tandem axle Disc brakes Tongue, swing-away

# **OPTIONS**

# HULL AND DECK

Docking lights Swim platform extended, mat Transom shower Underwater lighting

# TOW SPORTS

Wakeboard tower, gas assist, Hinging Wakeboard tower Bimini top

# COCKPIT

Bow fill-in cushion(s) Cockpit carpet, Tundra Enclosed Head w/ Sink, Porta pottie, Port Window Flip-up bucket seat(s) Table w/mount

# CABIN

Porta pottie

ENGINE / SYSTEMS / DRIVE

Fire extinguishing system

# ENTERTAINMENT

Stereo upgrade, subwoofer & aft remote

# POWER

/olvo Penta® sterndrive	240 – 380 hp
4erCruiser <sup>®</sup> sterndrive	250 – 350 hp

# TRAILER

A

Galvanized trailer w/GatorHyde finish Spare tire & wheel Trailer delete

# CANVAS

Bimini top w/boot, Sunbrella® Bow cover. Sunbrella® Cockpit cover. Sunbrella®

# PACKAGES

Convenience Package: Hour meter & depth sounder XL Package: (Includes convenience package) Flip-up bucket seats (2) Snap-in carpet Beverage holders, stainless steel Speaker covers, stainless steel Assist handles, stainless steel

Cleats, pull-up, stainless steel Bow scuff plate



# GS259

SPECIFICATIONS	US	METRIC
LOA	25'2"	7.67 m
LOA w/Extended Swim Platform	26'7"	7.92 m
Beam	8'5"	2.55 m
Fuel Capacity	70 gal	265 L
Draft (drive up)	22"	56 cm
Draft (drive down)	36"	91 cm
Maximum Capacity	2100 lbs	953 kg
Persons Capacity	9	9
Approx. Boat & Engine Weight	6400 lbs	2801 kg
Trailer Weight	1600 lbs	2900 kg
Deadrise	17°	17°
Bridge Clearance	6'8"	2.03 m
Bridge Clearance w/Arch (excl. electronics)	9'4"	2.84 m
Total Height	8'1"	2.46 m
Total Height w/Arch (excl. electronics)	10'9"	3.28 m
Potable Water	21 gal	79 L
Holding Tank	13 gal	49 L
Generator, Gas	3.5 kw	3.5 kw
Air Conditioning/Heater (Cabin)	9K BTU	9K BTU
Headroom (max)	6'3"	1.90 m
Maximum Sleeping Depth (V-Berth)	6'8"	2.03 m
Maximum Sleeping Width (V-Berth)	4'	1.22 m
Maximum Sleeping Depth (Mid Cabin)	6'11"	2.11 m
Maximum Sleeping Width (Mid Cabin)	4'6"	1.37 m

# RECOMMENDED ENGINE(S)/EQUIPMENT AVG. WEIGHTS

Model	Eng. Type	Boat	Eng.	Fuel	Access.
GS259 LBS	VP V8-300/DI/DP	5500	1000	420	450
GS259 KG	VP V8-300/DI/DP	2490	454	190	200

# PERFORMANCE

	Propeller	(Dia x Pitch)	Туре	Тор	Speed	Cruise	e Range
Power hp (kw)	IN	СМ		MPH	KPH	MI	КМ
MC 4.5 MPI/B3/250HP	22 1/2"	57	SST	38-41	61-66	150	240
MC 6.2L/B3/300HP	22 1/2"	57	SST	41-44	66-71	150	240
VP V6-240/DI/DP	FH3	FH3	SST	38-41	61-66	160	260
VP V6-280/D1/DP	FH3	FH3	SST	39-42	63-68	160	260
VP V8-300/DI/DP	FH4	FH4	SST	41-44	66-71	160	260

Performance and Fuel Flows may vary widely due to Boat Weight, Load, Atmospheric Conditions, Engine Conditions, Weight Distribution, Sea Conditions, Propeller, Boat Bottom Condition, Trim Angle and Operator Technique.

# GS259

# STANDARDS

# HULL AND DECK

Bow anchor roller Bow and stern eyes, stainless steel Chrome vents Cleats, stainless steel Engine compartment ventilators Gel coat, Premium: choice of colors Gel scheme: two tone w/Glastron spear graphic Horn, concealed Hydraulic trim tabs Meets applicable ABYC. Canadian, ISO and USCG Standards, NMMA and CE certified Navigation lights Rub Rail, w/stainless steel insert Skid-resistant, foredeck, cockpit floor Stainless steel bow rail Stainless steel boarding ladder Translucent deck hatch w/screen Transom storage locker Walk-thru transom w/gate Walk-thru full glass windshield

# COCKPIT

Cooler Courtesy lights Engine compartment, insulated Fiberglass floor w/drain(s) Helm seat, double wide, rotating backrest Port lounge seat Refreshment center w/ sink Self bailing cockpit

# CABIN

Cabin entry, centered Cabin door, acrylic CO (carbon monoxide) monitor(s) Dinette, converts to berth Lighting, overhead Under seat storage

### MID CABIN

Berth Curtain

Over head lights GALLEY

Cabinetry, woodgrain Countertop, solid surface, with sink Storage

# HEAD AND SHOWER

Door, woodgrain, locking Fiberglass enclosed stand-up head and shower Storage

HELM

Instrumentation, Faria, fog-resistant w/ polished raised bezels Steering wheel, non-directional Tilt steering

# ENGINE / SYSTEMS / DRIVE

Battery management system Bilge pump, automatic Dual battery switch Power trim and tilt

# ENTERTAINMENT

Stereo, Kicker<sup>®</sup> AM/FM, MP3 port, and Bluetooth<sup>®</sup> Connectivity

# OPTIONS

HULL AND DECK

Bow rails, high profile Foredeck sun pad Electric anchor windlass Radar arch Remote control spotlight Swim platform, extended Swim platform extended, mat Transom shower Underwater lighting Windshield wiper, starboard

COCKPIT

Assist handles, Stainless steel Beverage holders, stainless steel Cockpit carpet, Tundra Cockpit, Reed Mat Pillow package Refrigerator Stern filler cushion and table

# CABIN

Dockside air conditioner/reverse heat Pump out, Porta pottie

## GALLEY

Microwave Refrigerator

# HEAD AND SHOWER

Electric china head Electric china head, w/over board discharge Grey water system

# HELM

Compass Depth sounder GPS/Plotter/Depth sounder Hour meter VHF Radio (Garmin 100)

# ENGINE / SYSTEMS / DRIVE

Battery charger Bow thruster Bow thruster, pre-rig Dockside power Fire extinguisher Generator Water heater

# GS259

# OPTIONS CONT'D

# ENTERTAINMENT

Flat screen TV w/DVD player Stainless steel speaker covers Stereo remote at transom Stereo upgrade includes: subwoofer, stereo remote at trasom

# POWER

Volvo Penta® sterndrive 240 – 300 hp MerCruiser® sterndrive 250 – 300 hp

# TRAILER

Glastron trailer, custom-matched, tandem axle w/tandem brakes Galvanized trailer w/GatorHyde® Rugged Duty Towing Package Spare tire & wheel Spare tire & wheel, aluminum or galvanized Wheels, aluminum

# CANVAS

Bimini top w/boot, Sunbrella® Bimini Canvas Pkg., Sunbrella® Cockpit cover \*(No Arch), Sunbrella®

# PACKAGES

Corian Package Convenience Package Compass Depth sounder Hour meter Dockside Power Package Cockpit cook plate, electric Dockside power w/battery charger, outlets & power cord Microwave (N/A w/Aus/NZ pkg) Refrigerator - Cabin Water Heater/Transom Shower XL Package: (Includes convinience package) Flip-up helm bolster Snap-in carpet Drink holders, stainless steel Grab handles, stainless steel

Pull up cleats Speaker covers, stainless steel

# NOTES

GT180, GTS180, GTSF180 Single Axle Trailer

	US	METRIC
Trailer Length	20' 1"	6.121 m
Trailer Length w/ Tongue Folded	17' 11"	5.461 m
Width	8' 2"	2.489 m
Trailer Empty Weight w/ Spare	639 LBS	290 kg
Carrying Capacity	2861 LBS	1298 kg
GVWR (Gross Vehicle Weight Rating)	3500 LBS	1588 kg
GAWR (Gross Axle Weight Rating)	3500 LBS	1588 kg
Tire Size / Range (Standard)	ST 205/75R14C RADIAL	ST 205/75R14C RADIAL
Tire Pressure (Standard)	50 PSI COLD	350 KPA COLD
Tire Capacity Each (Standard)	1760 LBS	798 kg
Lug Nut Torque	90-120 FT/LBS	120.6NM-162.8NM
Axle	SINGLE	SINGLE
Axle Rating (Per Axle)	3500 LBS	1588 kg
Hub	5 LUG 4.5" PATTERN	5 LUG 4.5" PATTERN
Wheel Type	CHROME	CHROME
Jack Capacity	1200 LBS	544 kg
Winch	1800 LBS	818 kg
Ball Size	2"	5 cm
Ball Towing Height	24"	61 cm

# TRAILER SPECIFICATIONS

GTX185, GT185, GTS185, GTSF185 Single Axle Trailer

	US	METRIC
Trailer Length	20' 1"	6.121 m
Trailer Length w/ Tongue Folded	17' 11"	5.461 m
Width	8' 6"	2.591 m
Trailer Empty Weight w/ Spare	861 LBS	390 kg
Carrying Capacity	3539 LBS	1606 kg
GVWR (Gross Vehicle Weight Rating)	4400 LBS	1996 kg
GAWR (Gross Axle Weight Rating)	4400LBS	1996 kg
Tire Size / Range (Standard)	ST 225/75R15D RADIAL	ST 225/75R15D RADIAL
Tire Pressure (Standard)	65 PSI COLD	450 KPA COLD
Tire Capacity (Standard)	2540 LBS	1152 KG
Lug Nut Torque	90-120 FT/LBS	120.6 NM-162.8NM
Axle	SINGLE	SINGLE
Axle Rating (Per Axle)	4400 LBS	1996 kg
Hub	6 LUG 5.5" PATTERN	6 LUG 14 CM PATTERN
Wheel Type	CHROME	CHROME
Jack Capacity	1200 LBS	544 kg
Winch	1800 LBS	818 kg
Ball Size	2"	5 cm
Ball Towing Height	24"	61 cm

GT187, GTS187 Single Axle Trailer

	US	METRIC
Trailer Length	20' 1"	6.096 m
Trailer Length w/ Tongue Folded	17' 11"	5.461 m
Width	8' 2"	2.489 m
Trailer Empty Weight w/ Spare	713 LBS	323 kg
Carrying Capacity	2787 LBS	1264 kg
GVWR (Gross Vehicle Weight Rating)	3500 LBS	1588 kg
GAWR (Gross Axle Weight Rating)	3500 LBS	1588 kg
Tire Size / Range (Standard)	ST 205/75R14C RADIAL	ST 205/75R14C RADIAL
Tire Pressure (Standard)	50 PSI COLD	350 KPA COLD
Tire Capacity Each (Standard)	1760 LBS	798 kg
Lug Nut Torque	90-120 FT/LBS	120.6NM-162.8NM
Axle	SINGLE	SINGLE
Axle Rating (Per Axle)	3500 LBS	1588 kg
Hub	5 LUG 4.5" PATTERN	5 LUG 11CM PATTERN
Wheel Type	CHROME	CHROME
Jack Capacity	1200 LBS	544 kg
Winch	1800 LBS	818 kg
Ball Size	2"	5 cm
Ball Towing Height	22.5"	57 cm

# TRAILER SPECIFICATIONS

GT200, GTS200, GTSF 00, GT205, GTS205 Single Axle Trailer

	US	METRIC
Trailer Length	21' 9"	6.629 m
Trailer Length w/ Tongue Folded	19' 7"	5.969 m
Width	8' 6"	2.591 m
Trailer Empty Weight w/ Spare	971 LBS	440 kg
Carrying Capacity	4029 LBS	1828 kg
GVWR (Gross Vehicle Weight Rating)	5000 LBS	2268 kg
GAWR (Gross Axle Weight Rating)	5000 LBS	2268 kg
Tire Size / Range (Standard)	ST 225/75R15D RADIAL	ST 225/75R15D RADIA
Tire Pressure (Standard)	65 PSI COLD	450 KPA COLD
Tire Capacity (Standard)	2540 LBS	1152 kg
Lug Nut Torque	90-120 FT/LBS	120.6NM-162.8NM
Axle	SINGLE	SINGLE
Axle Rating (Per Axle)	5,000 LBS	2268 kg
Hub	6 LUG 5.5" PATTERN	6 LUG 14 CM PATTERN
Wheel Type	CHROME	CHROME
Jack Capacity	1200 LBS	544 kg
Winch	1800 LBS	818 kg
Ball Size	2"	5 cm
Ball Towing Height	24"	61 cm

GT200, GTS200, GTSF200, GT205, GTS205, GTSF205 Tandem Axle Trailer

	US	METRIC
Trailer Length	21' 9"	6.629 m
Trailer Length w/ Tongue Folded	19' 7"	5.969 m
Width	8' 6"	2.591 m
Trailer Empty Weight w/ Spare	1155 LBS	524 kg
Carrying Capacity	5845 LBS	2651 kg
GVWR (Gross Vehicle Weight Rating)	7000 LBS	3175 kg
GAWR (Gross Axle Weight Rating)	7000 LBS	3175 kg
Tire Size / Range (Standard)	ST 205/75R14C RADIAL	ST 205/75R14C RADIAL
Tire Pressure (Standard)	50 PSI COLD	350 KPA COLD
Tire Capacity Each (Standard)	1760 LBS	798 kg
Lug Nut Torque	90-120 FT/LBS	1206NM-162.8NM
Axle	TANDEM	TANDEM
Axle Rating (Per Axle)	3500 LBS	1588 kg
Hub	5 LUG 4.5" PATTERN	5 LUG 11 CM PATTERN
Wheel Type	CHROME	CHROME
Jack Capacity	1200 LBS	544 kg
Winch	1800 LBS	818 kg
Ball Size	2"	5 cm
Ball Towing Height	21"	53.3 cm

# TRAILER SPECIFICATIONS

GT207, GTS207 Tandem Axle Trailer

	US	METRIC
Trailer Length	22' 8"	6.909 m
Trailer Length w/ Tongue Folded	20' 6"	6.248 m
Width	8' 6"	2.591 m
Trailer Empty weight w/ Spare	910 LBS	413 kg
Carrying Capacity	3539 LBS	1606 kg
GVWR (Gross Vehicle Weight Rating)	4400 LBS	1996 kg
GAWR (Gross Axle Weight Rating)	4400 LBS	1996 kg
Tire Size / Range (Standard)	ST 225/75R15D RADIAL	ST 225/75R15D RADIAI
Tire Pressure (Standard)	65 PSI COLD	450 KPA COLD
Tire Capacity (Standard)	2540 LBS	1152 kg
Lug Nut Torque	90-120 FT/LBS	120.6 NM-162.8NM
Axle	SINGLE	SINGLE
Axle Rating (Per Axle)	4400 LBS	1996 kg
Hub	6 LUG 5.5" PATTERN	6 LUG 14 CM PATTERN
Wheel Type	CHROME	CHROME
Jack Capacity	1200 LBS	544 kg
Winch	1800 LBS	818 kg
Ball Size	2"	5 cm
Ball Towing Height	24"	61 cm

GT225, GTS225, GT229, GTS229 Tandem Axle Trailer

	US	METRIC
Trailer Length	22' 8"	6.909 m
Trailer Length w/ Tongue Folded	20' 6"	6.248 m
Width	8' 6"	2.591 m
Trailer Empty Weight w/ Spare	1095 LBS	497 kg
Carrying Capacity	5905 LBS	2678 kg
GVWR (Gross Vehicle Weight Rating)	7000 LBS	3175 kg
GAWR (Gross Axle Weight Rating)	7000 LBS	3175 kg
Tire Size / Range (Standard)	ST 205/75R14C RADIAL	ST 205/75R14C RADIAL
Tire Pressure (Standard)	50 PSI COLD	350 KPA COLD
Tire Capacity (Standard)	1760 LBS	798 kg
Lug Nut Torque	90-120 FT/LBS	120.6NM-162.8NM
Axle	TANDEM	TANDEM
Axle Rating (Per Axle)	3500 LBS	1588 kg
Hub	5 LUG 4.5" PATTERN	5 LUG 11CM PATTERN
Wheel Type	CHROME	CHROME
Jack Capacity	1200 LBS	544 kg
Winch	2600 LBS	1179 kg
Ball Size	2"	5 cm
Ball Towing Height	21"	53.3 cm

# TRAILER SPECIFICATIONS

# GT240, GTS240, GT245, GTS245 Tandem Axle Trailer

	US	METRIC
Trailer Length w/Tongue	26 3"	7.874 m
Trailer Length w/Tongue Folded	21' 4"	6.502 m
Width	8' 6"	2.59 m
Empty Weight w/Spare	1420 LBS	644 kg
Carrying Capacity	8380 LBS	3801 kg
GVWR (Gross Vehicle Weight Rating)	9800 LBS	4445 kg
GAWR (Gross Axle Weight Rating)	10000 LBS	4535 kg
Tire Size / Range (Standard)	ST 225/75R15D RADIAL	ST 225/75R15D RADIAL
Tire Pressure	65 PSI COLD	450 KPA COLD
Tire Capacity (Standard)	2540 LBS	1152 kg
Lug Nut Torque	90-120 FT/LBS	120.6NM-162.8NM
Axle	TANDEM	TANDEM
Axle Rating (Per Axle)	5,000 LBS	2268 kg
Hub	6 LUG 5.5" PATTERN	6 LUG 14 CM PATTERN
Wheel Type	CHROME	CHROME
Jack Capacity	1,500 LBS	680 kg
Winch	2,600 LBS	1179 kg
Ball Size	2 5/16"	6 cm
Ball Towing Height	24.5"	62.23 cm

# 2017 Glastron Fiberglass Boats and Trailers

# Limited Warranty / North America

Rec Boat Holdings, LLC dba Glastron ("Glastron") warrants to you, the first North American retail purchaser of this 2017 model year Glastron boat and/or trailer or a second North American retail purchaser as noted below ("you"), that it will repair or replace, at its sole discretion, defects in materials or workmanship that occur and are reported to Glastron, or its factory authorized dealer, within the applicable limited warranty periods, subject to the terms, conditions and exclusions set forth below. Your acceptance of delivery of the warranted Glastron boat and/or trailer constitutes your acceptance of the terms of this limited warranty. This limited warranty gives you specific legal rights and you may have other rights which may vary from state to state.

This limited warranty is the sole and exclusive express warranty from Glastron regarding your 2016 Glastron boat and/or trailer and there are no express warranties which extend beyond those outlined in this limited warranty. There are no implied warranties from Glastron, unless otherwise required under applicable law, and ALL IMPLIED WAR-RANTIES (INCLUDING ANY IMPLIED WARRANTY OF MERCHANTABILITY OR FITNESS FOR A PARTICULAR PURPOSE) ARE EXCLUDED AND DISCLAIMED WHERE ALLOWED BY APPLICABLE LAW. ANY IMPLIED WARRANTIES (IF APPLICABLE) ARE LIMITED TO THE MINIMUM PERIOD OF TIME ALLOWED UNDER APPLICABLE LAW. Some states do not allow limitations on how long an implied warranty lasts, so the above limitations may not apply to you.

# **Coverage Under This Limited Warranty**

<u>Trailer Limited Warranty:</u> The limited warranty period runs for one (1) year for defects in trailer components, except as noted below.

Exterior Cosmetic Gel Coat Limited Warranty: The limited warranty period runs for one (1) year for defects in the boat's exterior cosmetic gel coat, including cracking, crazing, discoloring and fading, except as noted below.

Non-Structural Parts And Components Limited Warranty: The limited warranty period runs for one (1) year for defects in the boat's non-structural parts and components, except as noted below.

Osmotic Hull Blister Limited Warranty: The limited warranty period to the first North American retail purchaser runs for five (5) years, except as noted below, for osmotic Hull (defined below) blisters on the boat, which are defined as blisters larger than 1/8" diameter and with a depth of 1/16" or greater, which occur on the boat Hull below the waterline. This limited warranty is not transferrable to a second North American retail purchaser.

If the boat is bottom painted or left in water for more than sixty (60) days in any ninety (90) day period, this limited warranty will only apply if a marine barrier coating with proper surface preparation is applied to the boat Hull before it is bottom painted or left in water for more than sixty (60) days in any ninety (90) day period.

In the event of osmotic blistering, Glastron must approve of any repairs, and their method and cost, **before** the repairs are performed, for this limited warranty to apply. Once any repairs are completed, a marine barrier coating will be applied to the affected Hull surface area(s).

Repairs under this osmotic Hull blister limited warranty are limited to one time. Any repair costs covered under this limited warranty are limited to labor and materials only. They will be paid on a prorated basis, according to the schedule outlined below. The repair costs cannot exceed \$150 (US) per foot of boat length prior to the prorating outlined below:

Osmotic Hull blistering reported to Glastron:	Amount of repair costs paid:
Less than two (2) years from date of delivery	100%
Two (2) to less than three (3) years from date of delivery	75%
Three (3) to less than four (4) years from date of delivery	50%
Four (4) to five (5) years from date of delivery	25%

Structural Hull Or Deck Limited Warranty: The limited warranty period to the first North American retail purchaser runs for the duration of the first North American retail purchaser's period of ownership for Structural Hull or Deck Defects (defined below), except as noted below. The limited warranty period to the second (if applicable) North American retail purchaser runs for ten (10) years for Structural Hull or Deck Defects, except as noted below. For purposes of this limited warranty, the "Hull" shall mean the single fiberglass molded shell and integral structural within the shell, including stringers, floorboards, transom and related structural reinforcements, all of which are below the Hull flange (i.e. gunwale) and the "Deck" shall mean the single fiberglass structural Hull or Deck Defect" shall mean a substantial defect in the bat's Hull or Deck, which causes the boat to be unfit or unsafe for use as a pleasure craft under normal operating conditions.

The applicable limited warranty period, for both the First and Second (if applicable) North American retail purchasers, runs from the date of delivery of the boat and/or trailer to the first North American retail purchaser, provided that the boat and/or trailer is delivered to that purchaser within twelve (12) months from the date of its manufacture. For a boat and/or trailer delivered to that purchaser more than twelve (12) months after the date of its manufacture, the limited warranty period runs from the date of its manufacture, not from the date the boat and/or trailer was delivered to that purchaser. For a boat and/or trailer delivered to that purchaser more than twelve (12) months and up to thirty-six (36) months after its date of manufacture, the selling dealer will be required to submit a condition report on the boat and/or trailer with photos to Glastron before delivery of the boat and/or trailer to that purchaser. Glastron will then determine and advise what limited warranty coverage remains in effect on the boat and/or trailer, if any. For a boat and/or trailer delivered to that purchaser more than thirty-six (36) months after the date of that purchaser. Glastron will then determine and advise what limited warranty coverage remains in effect on the boat and/or the trailer, if any. For a boat and/or trailer delivered to that purchaser more than thirty-six (36) months after the date of its manufacture, only the structural limited warranty on the boat will be in effect; all other limited warranties are voided. All limited warranties run concurrently.

Certain portions of this limited warranty, as noted above, extend only to the first North American retail purchaser. Other portions of this limited warranty, as noted above, may be transferred to a second North American retail purchaser, if the transfer occurs within five (5) years of the boat's and/or trailer's sale to the first North American retail purchaser, for a non-refundable recording fee of \$150 (US), for boats less than twenty (20) feet in length, or \$300 (US), for boats twenty (20) feet or more in length, provided the second North American retail purchaser purchases the boat and/or trailer from the first North American retail purchaser or an authorized Glastron dealer. To transfer the limited warranty, the second North American retail purchaser or the authorized Glastron dealer must send to Glastron, within fifteen (15) days of the boat's and/or trailer's purchase, at the address noted below, the: 1) first North American retail purchaser's plastic registration card, if available; 2) proof of the purchase; and 3) the non-refundable recording fee made payable to Rec Boat Holdings, LLC dba Glastron. This limited warranty may only be transferred once. Glastron will confirm all limited warranty transfers, in writing, to the authorized Glastron dealer and/or second North American retail purchaser via email. Glastron reserves the right to reject a limited warranty transfer request for a Glastron boat and/or trailer that has been damaged, neglected or otherwise previously excluded from limited warranty coverage.

# THIS LIMITED WARRANTY DOES NOT COVER:

- 1. A boat and/or trailer purchased from any party other than an authorized Glastron dealer or the first North American retail purchaser.
- A boat and/or trailer, including its components, that has been altered or modified so as to adversely affect its operation, performance or durability, as determined by Glastron, or a boat and/or a trailer that has been salvaged, declared a total loss or a constructive total loss for any reason not covered in this limited warranty.
- Any damage resulting from an accident or impact with another object or any damage caused by an act of nature.
- Damage, breakage and leakage around windshields, hatches or other designed openings.
- Boats or trailers that are damaged due to storage or exposure conditions including, but not limited to, sun or cold weather.
- 6. Engines, power trains, outdrives, jet pumps, controls, propellers, batteries, appliances and other equipment, accessories or components that are not manufactured by Glastron, whether or not they are warranted by other manufacturers. Note: it is the purchaser's responsibility to complete any limited warranty registration procedure that may be applicable to these components.

- Window glass, mirrors, varnish, paint, fabrics and chromium, stainless steel and other metal finishes.
- 8. Gel coat fading or discoloration that occurs below or at the water line on the Hull.
- 9. The original gel surface that has been altered in any way, including by repair, application of any coating other than marine barrier coating or marine barrier coating followed by bottom paint, improper surface preparation for paint or improper or excessive sanding, scraping or sandblasting.
- 10. The cost of removal or re-instatement of parts or disassembly of units to repair or replace components covered by this limited warranty.
- A boat that has been overpowered, according to the boat's maximum recommended engine horsepower, or overloaded in excess of the maximum limits as stated on the U.S. Coast Guard Capacity Plate.
- 12. Any boat and/or a trailer that has been misused or used in a negligent manner; a boat that has been used for racing, speed or endurance contests; used for rental or charter; used for military, rescue, fire, safety, medical, police, law enforcement, patrol or similar government uses; used for commercial purposes; used without normal maintenance; operated contrary to any instruction furnished by Glastron; improperly lifted or trailered; improperly secured to a trailer; or operated in violation of any federal, state, local, Coast Guard or other governmental agency laws, rules or regulations. Also, this limited warranty does not cover any damage to a boat resulting from failure to use a lower unit support device when transporting the boat.
- Estimated characteristics such as weight, speed, range, fuel consumption or other estimated performance characteristics.
- 14. Dealer preparation, cleaning, final adjustments and alignments in preparing the boat and/or trailer for delivery.
- Fit and adjustment of exterior canvas tops, enclosures and weather covers or other soft goods.
- 16. Sacrificial deterioration of anti-fouling paint or zinc anodes.
- 17. Damage resulting from electrolysis or corrosion of any nature from any source.
- Any failure or defect arising from previous repairs made by a non-authorized service provider, unless pre-approved by Glastron.
- 19. Any defect that results in the redesign of the Glastron boat and/or trailer.
- Trailer tires, paint or Gatorhyde defects caused by fading, peeling, chipping, scratches or rusting attributed to normal use.

THE SOLE AND EXCLUSIVE REMEDY UNDER THIS LIMITED WARRANTY AND ANY APPLICABLE IMPLIED WARRANTY IS THE REPAIR OR REPLACEMENT, AT GLASTRON'S SOLE OPTION, OF WARRANTED PARTS AND COMPONENTS, GLASTRON EXCLUDES AND DISCLAIMS ANY LIABILITY FOR INCIDENTAL OR CONSEQUENTIAL DAMAGES, INCLUDING LOSS OF TIME, INCONVENIENCE, INSTALLMENT PAYMENTS, INSURANCE PAYMENTS, MARINA FEES, RETAIL CHARGES, TRAVEL EXPENSES, LOSS OF USE, HAUL OUT, LAUNCH, TOWING AND/OR STORAGE CHARGES, LOSS OF OR DAMAGE TO PERSONAL PROPERTY OR OTHER SIMILAR COSTS AND EXPENSES, OR ANY CLAIM NOT SPECIFICALLY COVERED BY THIS LIMITED WARRANTY. Some states do not allow the exclusion or limitation of incidental or consequential damages, so the above limitation or exclusion may not apply to you. Any legal action alleging breach of any applicable warranty coverage must be brought within one (1) year from the date the alleged breach first occurred or the shortest

# PRE-DELIVERY SERVICE AND LIMITED WARRANTY REGISTRATION

Prior to delivering a new Glastron boat and/or trailer to the first North American retail purchaser, the authorized dealer is required to inspect and perform all necessary pre-delivery services including completing the "Pre-Delivery Service Record" portion of the limited warranty. Any cost associated with the pre-delivery inspection is the responsibility of the first North American retail purchaser. After completion of the necessary pre-delivery services, the first North American retail purchaser must sign the Glastron limited warranty registration form and Pre-Delivery Service Record provided by the dealer, where indicated. No limited warranty coverage is applicable to the boat and/or trailer unless these forms are completed, signed and returned to Glastron at the address indicated below, or via an authorized Glastron dealer's online dealer extranet.

All information received by Glastron via the limited warranty registration or transfer process shall be the property of Glastron, and submission of information, directly or indirectly, via the limited warranty registration process shall, to the extent permitted by applicable law, be deemed to constitute consent by the purchaser and dealer to Glastron's use of such information at any time for all purposes allowed by law, including use of that information by third parties selected by Glastron. You may opt to not have your personal information disclosed to third parties and/or to not receive marketing materials from Glastron by sending a written request to: Glastron Warranty Department, 925 Frisbie Street, Cadillac, MI 49601.

# OBTAINING REPAIRS UNDER THIS LIMITED WARRANTY

The authorized Glastron dealer will carry out the limited warranty procedures on your behalf. All limited warranty work must be performed at an authorized dealer or a sublet repair facility chosen by an authorized dealer, at the Glastron factory, or at another repair facility approved by Glastron. You are responsible for the expense associated with transporting the boat and/or trailer to and from the repair facility. Glastron must receive written notice of all limited warranty claims prior to the expiration of this limited warranty and be allowed an opportunity to resolve them.

To obtain limited warranty service, you must return the boat and/or trailer, including any alleged defective part, to an authorized Glastron dealer and present the Owner's Registration Card. If necessary, you should call Glastron for assistance to locate the nearest Glastron dealer in your area. The following procedures will apply to a limited warranty claim:

- A. The dealer will contact and receive an authorization number from Glastron for repairs.
- B. Upon completion of repairs, you must pay the dealer for non-covered items.
- C. You assume all liability for payment of non-authorized repairs.
- D. You must sign the Glastron limited warranty claim form if the claim is not submitted through the Glastron extranet by the dealer.

If sublet limited warranty repairs are required for any reason, the authorized Glastron dealer will be responsible for choosing a qualified and reputable repair facility and the authorized Glastron Dealer will be responsible for all work performed by the sublet repair facility. Before referring any work to a sublet repair facility, the authorized Glastron dealer must submit a written estimate to Glastron's claims department to obtain written pre-authorization (including a claim authorization number). Glastron will not nonor or pay for claims submitted for repairs by sublet repair facilities unless this procedure has been followed. Glastron will not authorize or pay for sublet repairs initiated because of a lack of dealer service facilities.

This document contains the entire limited warranty provided by Glastron. Any questions concerning the scope of this limited warranty should be directed to Glastron. The terms and conditions contained in this limited warranty may not be modified, altered, or waived by any action, inaction or representation, whether oral or in writing, except upon the express, written authority of a senior management level employee of Glastron. Glastron does not authorize any person or persons (except a senior management level employee of Glastron), including Glastron dealers, to change the terms of this limited warranty. (Note that your authorized Glastron dealer is an independent business, authorized to sell and service Glastron products, but is not an agent of Glastron. Glastron reserves the right to change or improve the design or manufacture of Glastron boats and/or trailers without obligation to modify any boat and/or trailer previously manufactured.

GLASTRON

925 Frisbie Street | Cadillac, MI 49601 (231) 775-1351

# 2017 Glastron Fiberglass Boats

# Limited Warranty / International

Rec Boat Holdings, LLC dba Glastron ("Glastron") warrants to you, the first International retail purchaser of this 2017 model year Glastron boat or a second International retail purchaser as noted below ("you"), that it will repair or replace, at its sole discretion, defects in materials or workmanship that occur and are reported to Glastron, or its factory authorized dealer, within the applicable limited warranty periods, subject to the terms, conditions and exclusions set forth below. Your acceptance of delivery of the warranty.

This limited warranty is the sole and exclusive express warranty from Glastron regarding your 2016 Glastron boat, and there are no express warranties which extend beyond those outlined in this limited warranty. There are no implied warranties from Glastron, unless otherwise required under applicable law, and ALL IMPLIED WARRAN-TIES (INCLUDING ANY IMPLIED WARRANTY OF MERCHANTABILITY OR FITNESS FOR A PARTICULAR PURPOSE) ARE EXCLUDED AND DISCLAIMED WHERE ALLOWED BY APPLICABLE LAW. ANY IMPLIED WARRANTIES (IF APPLICABLE) ARE LIMITED TO THE MINIMUM PERIOD OF TIME ALLOWED UNDER APPLICABLE LAW. Retail purchasers in the European Union (EU) may have legal rights under applicable national legislation and the Consumers Protective Directive 1999/44/EC of the European Parliament and of the Council of 25 May 1999, governing the sale of consumer goods, which are not affected by this limited warranty. Retail purchasers in other countries may also have legal rights which are not affected by this limited warranty.

### Coverage Under This Limited Warranty

Exterior Cosmetic Gel Coat Limited Warranty: The limited warranty period runs for one (1) year for defects in the boat's exterior cosmetic gel coat, including cracking, crazing, discoloring and fading, except as noted below.

Non-Structural Parts And Components Limited Warranty: The limited warranty period runs for one (1) year for defects in non-structural parts and components, except as noted below.

Osmotic Hull Blister Limited Warranty: The limited warranty period to the first International retail purchaser runs for five (5) years, except as noted below, for osmotic Hull (defined below) blisters, which are defined as blisters larger than 1/8" diameter and with a depth of 1/16" or greater, which occur on the boat Hull below the waterline. This limited warranty is not transferrable to a second International retail purchaser.

If the boat is bottom painted or left in water for more than sixty (60) days in any ninety (90) day period, this limited warranty will only apply if a marine barrier coating with proper surface preparation is applied to the boat Hull before it is bottom painted or left in water for more than sixty (60) days in any ninety (90) day period.

In the event of osmotic blistering, Glastron must approve of any repairs, and their method and cost, **before** the repairs are performed, for this limited warranty to apply. Once any repairs are completed, a marine barrier coating will be applied to the affected Hull surface area(s).

Repairs under this osmotic Hull blister limited warranty are limited to one time. Any repair costs covered under this limited warranty are limited to labor and materials only. They will be paid on a prorated basis, according to the schedule outlined below. The repair costs cannot exceed \$150 (US) per foot of boat length prior to the prorating outlined below:

Osmotic Hull blistering reported to Glastron:	Amount of repair costs paid:
Less than two (2) years from date of delivery	100%
Two (2) to less than three (3) years from date of delivery	75%
Three (3) to less than four (4) years from date of delivery	50%
Four (4) to five (5) years from date of delivery	25%

Structural Hull Or Deck Component Limited Warranty: The limited warranty period to the first International retail purchaser runs for the duration of the first International retail purchasers period of ownership for Structural Hull or Deck Defects (defined below), except as noted below. The limited warranty period to the second (if applicable) International retail purchaser runs for ten (10) years for Structural Hull or Deck Defects, except as noted below. For purposes of this limited warranty, the "Hull" shall mean the single fiberglass molded shell and integral structural within the shell, including stringers, floorboards, transom and related structural reinforcements, all of which are below the Hull flange (i.e. gunwale) and the "Deck" shall mean the single fiberglass structural Hull or Deck Defect" shall mean a substantial defect in the boat's Hull or Deck, which causes the boat to be unsafe or unfit for use as a pleasure craft under normal operating conditions.

The applicable limited warranty period, for both the first and second (if applicable) International retail purchasers, runs from the date of delivery of the boat to the first International retail purchaser, provided that the boat is delivered to that purchaser within twelve (12) months from the date of its manufacture. For a boat delivered to that purchaser more than twelve (12) months after the date of its manufacture, the limited warranty period runs from the date of its manufacture, not from the date the boat was delivered to that purchaser. For a boat delivered to that purchaser more than twelve (12) months and up to thirty-six (36) months after its date of manufacture, the selling dealer will be required to submit a condition report on the boat with photos to Glastron before delivery of the boat to the first International retail purchaser; Glastron will then determine and advise what limited warranty coverage remains in effect on the boat, if any. For a boat delivered to that purchaser more than thirty-six (36) months after the date of its manufacture, only the structural limited warranty on the boat will be in effect; all other limited warranties are voided. All limited warranties run concurrently.

Certain portions of this limited warranty, as noted above, extend only to the first International retail purchaser. Other portions of this limited warranty, as noted above, may be transferred to a second International retail purchaser, if the transfer occurs within five (5) years of the boat's sale to the first International retail purchaser, for a non-refundable recording fee of \$150 (US), for boats less than twenty (20) feet in length, or \$300 (US), for boats twenty (20) feet or more in length, provided the second International retail purchaser purchases the boat from the first International retail purchaser or an authorized Glastron dealer. To transfer the limited warranty, the second International retail purchaser or the authorized Glastron dealer must send to Glastron. within fifteen (15) days of the boat's purchase, at the address noted below, the: 1) first International retail purchaser's plastic registration card, if available; 2) proof of the purchase; and 3) the non-refundable recording fee made payable to Rec Boat Holdings, LLC dba Glastron. This limited warranty may only be transferred once. Glastron will confirm all limited warranty transfers, in writing, to the authorized Glastron dealer and/or second International retail purchaser via email. Glastron reserves the right to reject a limited warranty transfer request for a Glastron boat that has been damaged, neglected or otherwise previously excluded from limited warranty coverage.

### THIS LIMITED WARRANTY DOES NOT COVER:

- 1. A boat purchased from any party other than an authorized Glastron dealer or the first International retail purchaser.
- A boat, including its components, that has been altered or modified so as to adversely affect its operation, performance or durability, as determined by Glastron, or a boat that has been salvaged, declared a total loss or a constructive total loss for any reason not covered in this limited warranty.
- 3. Any damage resulting from an accident or impact with another object or any damage caused by an act of nature.
- 4. Damage, breakage and leakage around windshields, hatches or other designed openings.
- Boats that are damaged due to storage or exposure conditions including, but not limited to, sun or cold weather.
- 6. Engines, power trains, jet pumps, outdrives, controls, propellers, batteries, appliances and other equipment, accessories or components that are not manufactured by Glastron, whether or not they are warranted by other manufacturers. Note: it is the purchaser's responsibility to complete any limited warranty registration procedure that may be applicable to these components.
- Window glass, mirrors, varnish, paint, fabrics and chromium, stainless steel and other metal finishes.

- 8. Gel coat fading or discoloration that occurs below or at the water line on the Hull.
- 9. The original gel surface that has been altered in any way, including by repair, application of any coating other than marine barrier coating or marine barrier coating followed by bottom paint, improper surface preparation for paint or improper or excessive sanding, scraping or sandblasting.
- 10. The cost of removal or re-instatement of parts or disassembly of units to repair or replace components covered by this limited warranty.
- A boat that has been overpowered, according to the boat's maximum recommended engine horsepower, or overloaded in excess of the maximum limits as stated on the Capacity Plate.
- 12. Any boat that has been misused or used in a negligent manner; that has been used for racing, speed or endurance contests; used for rental or charter; used for military, rescue, fire, safety, medical, police, law enforcement, patrol or similar government uses; used for commercial purposes; used without normal maintenance; operated contrary to any instruction furnished by Glastron; improperly lifted or trailered; improperly secured to a trailer; or operated in violation of any federal, state, local or governmental agency laws, rules or regulations. Also, this limited warranty does not cover any damage to a boat resulting from failure to use a lower unit support device when transporting the boat.
- Estimated characteristics such as weight, speed, range, fuel consumption or other estimated performance characteristics.
- 14. Dealer preparation, cleaning, final adjustments and alignments in preparing a boat for delivery.
- Fit and adjustment of exterior canvas tops, enclosures and weather covers or other soft goods.
- 16. Sacrificial deterioration of anti-fouling paint or zinc anodes.
- 17. Damage resulting from electrolysis or corrosion of any nature from any source.
- Any failure or defect arising from previous repairs made by a non-authorized service provider, unless preapproved by Glastron.
- 19. Any defect that results in the redesign of the Glastron boat.
- 20. Trailers.

THE SOLE AND EXCLUSIVE REMEDY UNDER THIS LIMITED WARRANTY AND ANY APPLICABLE IMPLIED WARRANTY IS THE REPAIR OR REPLACEMENT, AT GLASTRON'S SOLE OPTION, OF WARRANTED PARTS AND COMPONENTS. GLASTRON EXCLUDES AND DISCLAIMS ANY LIABILITY FOR INCIDENTAL OR CONSEQUENTIAL DAMAGES, INCLUDING LOSS OF TIME, INCONVENIENCE, INSTALLMENT PAYMENTS, INSURANCE PAYMENTS, MARINA FEES, RETAIL CHARGES, TRAVEL EXPENSES, LOSS OF OSE, HAUL OUT, LAUNCH, TOWING AND/OR STORAGE CHARGES, LOSS OF OR DAMAGE TO PERSONAL PROPERTY OR OTHER SIMILAR COSTS AND EXPENSES OR ANY CLAIM NOT SPECIFICALLY COVERED BY THIS LIMITED WARRANTY. Any legal action alleging breach of any applicable warranty coverage must be brought within one (1) year from the date the alleged breach first occurred or the shortest period of time allowed under applicable law. Any claim by a retail purchaser in the EU that the boat was nonconforming at the time of delivery must be made within two (2) years from the date of delivery.

# PRE-DELIVERY SERVICE AND LIMITED WARRANTY REGISTRATION

Prior to delivering a new Glastron boat to the first International retail purchaser, the authorized dealer is required to inspect and perform all necessary pre-delivery services including completing the "Pre-Delivery Service Record" portion of the limited warranty. Any cost associated with the pre-delivery inspection is the responsibility of the first International retail purchaser. After completion of the necessary pre-delivery services, the first International retail purchaser must sign the Glastron limited warranty registration form and Pre-Delivery Service Record provided by the dealer, where indicated. No limited warranty coverage is applicable to the boat unless these forms are completed, signed and returned to Glastron at the address indicated below, or via an authorized Glastron dealer's online dealer extranet. All information received by Glastron via the limited warranty registration or transfer process shall be the property of Glastron, and submission of information, directly or indirectly, via the limited warranty registration process shall, to the extent permitted by applicable law, be deemed to constitute consent by the purchaser and dealer to Glastron's use of such information at any time for all purposes allowed by law, including use of that information by third parties selected by Glastron. You may opt to not have your personal information disclosed to third parties and/or to not receive

marketing materials from Glastron by sending a written request to: Glastron Warranty Department, 925 Frisbie Street, Cadillac, MI 49601.

# OBTAINING REPAIRS UNDER THIS LIMITED WARRANTY

The authorized Glastron dealer will carry out the limited warranty procedures on your behalf. All limited warranty work must be performed at an authorized dealer or a sublet repair facility chosen by an authorized dealer, at the Glastron factory, or at another repair facility approved by Glastron. You are responsible for the expense associated with transporting the boat to and from the repair facility. Glastron must receive written notice of all limited warranty claims prior to the expiration of this limited warranty and be allowed an opportunity to resolve them.

To obtain limited warranty service, you must return the boat, including any alleged defective part, to an authorized Glastron dealer and present the Owner's Registration Card. If necessary, you should call Glastron for assistance to locate the nearest Glastron dealer in your area. The following procedures will apply to a limited warranty claim:

- A. The dealer will contact and receive an authorization number from Glastron for repairs.
- B. Upon completion of repairs, you must pay the dealer for non-covered items.
- C. You assume all liability for payment of non-authorized repairs.
- D. You must sign the Glastron limited warranty claim form if the claim is not submitted through the Glastron extranet by the dealer.

If sublet limited warranty repairs are required for any reason, the authorized Glastron dealer will be responsible for choosing a qualified and reputable repair facility and the authorized Glastron Dealer will be responsible for all work performed by the sublet repair facility. Before referring any work to a sublet repair facility, the authorized Glastron dealer must submit a written estimate to Glastron's claims department to obtain written pre-authorization (including a claim authorization number). Glastron will not honor or pay for claims submitted for repairs by sublet repair facilities unless this procedure has been followed. Glastron will not authorize or pay for sublet repairs initiated because of a lack of dealer service facilities.

This document contains the entire limited warranty provided by Glastron. Any questions concerning the scope of this limited warranty should be directed to Glastron. The terms and conditions contained in this limited warranty may not be modified, altered, or waived by any action, inaction or representation, whether oral or in writing, except upon the express, written authority of a senior management level employee of Glastron. Glastron does not authorize any person or persons (except a senior management level employee of Glastron), including Glastron dealers, to change the terms of this limited warranty. (Note that your authorized Glastron dealer is an independent business, authorized to sell and service Glastron products, but is not an agent of Glastron). Glastron reserves the right to change or improve the design or manufacture of Glastron boats trailers without obligation to modify any boat trailer previously manufactured.

GLASTRON 925 Frisbie Street | Cadillac, MI 49601 (231) 775-1351

<b>》</b>	
NOTES	
	_



# 925 Frisbie Street | Cadillac, MI 49601 231.775.1351

www.Glastron.com

P/N 090-3069-17